

Bon Secours DePaul Medical Center Bon Secours Mercy Health, Inc. September – December 2019



Good Help to Those In Need\*

respect | compassion | justice | integrity |quality | innovation | stewardship | growth



## **Table of Contents**

Executive Summary
Facility Description and Vision
Access to Health Care Profile
Demographics Data Profile       9         Population       Unemployment/Median Income         High School Graduation       Uninsured Population         Healthy Lifestyles       Social Indicators of Health Related to Children
Health Conditions and Disease Data Profile
Key Findings       15         Behavioral/Mental Health       Adult Obesity         Heart Conditions       Diabetes         Diabetes       Cancer         Violence in the Community       Smoking/Tobacco Use         Alzheimer's Disease/Dementia       Chronic Pain
Other Key Findings       20         Services that Need Strengthening - Adults       20         Services that Need Strengthening - Children (ages 0-17)       20         Health Concerns for Children and Teens (ages 0-17)       20         Access to Health Services       20         Community Assets that Need Strengthening       20
Identifying Needs
Prioritization Process
Progress on 2016-2019 CHNA Priorities
Services and Resources Available to Meet Identified Needs
Appendix



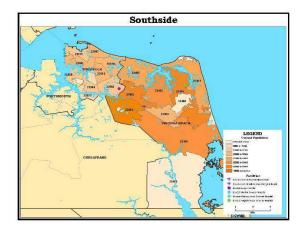
## **Executive Summary**

Bon Secours DePaul Medical Center (DePaul) is a 198-bed not-for-profit, acute care facility licensed in the Commonwealth of Virginia serving approximately 698,000 residents in Norfolk and Virginia Beach. The Community Health Needs Assessment (CHNA) examines qualitative input provided bv community members coupled with quantitative data on health conditions in the area. Together the information forms snapshot а of important areas of health concern. A survey to gather information from the community was conducted in November and December 2018. Five (5) community focus groups were held January through April 2019. This executive summary provides an overview of the initiative and the findings.

The Mission of Bon Secours Mercy Health, Inc. is to extend the compassionate ministry of Jesus by improving the health and well-being of our communities and bring good help to those in need, especially people who are poor, dying and underserved.

The survey and this assessment focus on the DePaul service area of 26 zip codes. The study region is shown in the map below.

Bon Secours DePaul Medical Center Service Area & Population Density Map



A collaborative team from Bon Secours DePaul Medical Center, Children's Hospital of The King's Daughters, Sentara Healthcare, and the Virginia Department of Health - Norfolk and Virginia Beach (Collaborative) began meeting in May 2018 to begin the work on the 2020 – 2022 Community Health Needs Assessment. In order to obtain input from the community, an online and hard-copy survey was disseminated in English and Spanish, and four community focus groups were held in Norfolk and Virginia Beach.

The Community Health Survey was disseminated October 23 through December 12, 2018, to the DePaul community in Norfolk and Virginia Beach. It was available online and could be completed on paper in both English and Spanish. The survey was distributed widely via Bon Secours networks, as well as meetings, clinics and programs supported by DePaul, such as the Care-



A-Van, a mobile medical unit that provides care to the uninsured population, in the East Ocean View site of the Bon Secours Hampton Roads Health Communities initiative, Bon DePaul Medical Center Secours SeniorHealth members, and a Norfolk LGBTQ community resource site. The Community Health Needs Assessment Survey can be reviewed in Appendix V.

The survey was taken by 330 residents and key stakeholders who indicated Norfolk and Virginia Beach as their primary service area. Individuals were asked to choose the top five health issues and services they thought should be addressed in their community.

Overall, Community Health Needs Assessment Survey participants represent a blend of perspectives across age, race and income.

Epidemiological data was provided by the Virginia Department of Health -Portsmouth. Based on secondary data analysis, the following table highlights the major health issues where the DePaul community has worse rates or percentages when compared to Virginia or Healthy People 2020 targets. It is important to note, that for the most part, Norfolk also has worse health outcomes than Virginia Beach.

## **Health Concerns**

• Mental Health

- Obesity
- Alcohol / Substance Abuse
- Heart Conditions
- Diabetes Hospitalizations
- Breast Cancer
- Respiratory Disease

## Social / Economic Factors

- Crime
- Food Insecurity
- Unemployment
- Children in Single-Parent Households
- Severe Housing Problems

The charts below illustrate the top ten health issues and services that need strengthening identified by participants in the Community and Key Stakeholder surveys.

Top Ten Health Issues in Community Survey Participants	
Chronic Pain	23.31%
Behavioral / Mental Health	54.89%
Overweight/Obesity	51.13%
Alcohol/ Substance Use	42.86%
Heart Conditions	42.11%
Diabetes	38.35%
Cancer	33.08%
Violence in the Community	31.58%
Alzheimer's Disease / Dementia	<b>a</b> 26.32%
Smoking / Tobacco Use	24.06%
Smoking / Tobacco Use	24.06%

Top Ten Health Issues identified by<br/>Key Stakeholder Survey ParticipantsBehavioral / Mental Health62.14%



Overweight / Obesity	59.29%
Alcohol/ Substance Use	52.14%
Heart Conditions	46.43%
Diabetes	35.00%
Cancer	27.14%
Smoking / Tobacco Use	27.14%
Violence in the Community	24.29%
Dental / Oral Care	22.14%
Sexually Transmitted Infections	15.71%
Behavioral / Mental Health	62.14%

Top Ten Health Services Strengthening identified by Community Survey Participants	that Need
Health Insurance Coverage	58.65%
Behavioral / Mental Health	57.89%
Access to Care	42.11%
Aging Services	41.35%
Chronic Disease Services	30.08%
Care Coordination and	27.07%
Long Term Services / Nursing	23.31%
Health Promotion and	21.80%
Alcohol / Substance Use	21.05%
Primary Care	18.80%
Health Insurance Coverage	58.65%

Top Ten Health Services Strengthening identified by Key Stakeholder Survey Particip					
Behavioral / Mental Health	63.97%				
Health Insurance Coverage	47.06%				
Alcohol / Substance Abuse	35.29%				
Aging Services 33.09%					
Dental / Oral Health Services 29.41%					
Chronic Disease Services	28.68%				
Health Promotion and	25.00%				
Care Coordination and	24.26%				
Public Health Services 24.26%					
Long Term Services / Nursing	19.12%				
Self-Management Services	19.12%				

For the most part, the community health needs selected by survey participants

focus on health issues in the top ten concerns. Violence in the Community was the only social issue identified. It is interesting to note that eight of the top ten health concerns were the same in both the Community and Key Stakeholder responses.

DePaul Medical Center's senior leadership team met to review primary and secondary data gathered through the CHNA process (community meetings, community and key stakeholder surveys, and meetings with regional health health systems and departments). Recognizing the importance of each of the health concerns identified, the team evaluated them, the hospital's strategic goals, services currently provided, and the current CHNA Implementation Plan's progress. Based on these criteria, the team narrowed their focus to the top five health concerns selected by both the community and key stakeholders. The team then determined the areas in which they could have the greatest impact. Based on the above information and processes, DePaul will focus the Community Health Needs Assessment implementation strategy on the following.

#### Alcohol and Substance Abuse

Opioid addiction is characterized by a powerful, compulsive urge to use opioid drugs, even when they are no longer required medically. Opioids have a high potential for causing addiction in some people, even when the medications are



prescribed appropriately and taken as directed. Many prescription opioids are misused or diverted to others. The opioid crisis is more deadly than drunk drivers or gun violence and is one of the most devastating threats to the community.

With opioid addiction at epidemic status, DePaul will focus their efforts around reducing opioid dependency and addiction in the community by monitoring opiate prescribing patterns and reducing the opiate prescription rate within the hospital. In addition, DePaul will increase awareness of substance abuse risks through school and community partnerships. In addition. monthly educational programs for aging adults will address substance abuse, as well as all ten top health concerns.

#### **Heart Conditions**

Heart disease remains the leading cause of death in the U.S. and stroke continues to rank fifth, according to the National Center for Health Statistics Mortality Data Report for 2017. Research shows people living with diabetes are at least two times more likely to develop and die from cardiovascular disease. Cardiovascular diseases are a group of disorders of the heart and blood vessels which include: coronary heart disease, cerebrovascular disease, peripheral arterial disease, rheumatic heart disease, congenital heart disease, and deep vein thrombosis and pulmonary embolism.

DePaul will address cardiovascular disease through improvement of of ST-elevation readmission rates myocardial infarction (STEMI) heart attacks and chronic heart failure (CHF) developing patients bv strategic interventions. Education and awareness of heart conditions will be accomplished through community education programs.

#### **Chronic Health in Aging Adults**

One in four Americans suffers from multiple chronic conditions, those that last a year or more and require ongoing medical attention or that limit activities of daily living. That number rises to three in four Americans aged 65 and older. As a person's number of chronic conditions increases, his or her risk for dying prematurely, being hospitalized, and even receiving conflicting advice from health care providers increases. People with multiple chronic conditions also are at greater risk of poor day-to-day functioning. Chronic conditions can lower quality of life for older adults and contribute to the leading causes of death among this population.

Using the CHNA priorities as a guide, DePaul will partner with medical providers and community groups to increase awareness of chronic health conditions in older adults through educational programming focused on the aging population.

#### Overweight/Obesity/Diabetes



DePaul will address obesity and diabetes through community education classes held at the hospital. The Bon Secours Hampton Roads Passport to Health program in the East Ocean View community of Norfolk will continue to provide education on healthy eating and lifestyles. School partnerships will continue to provide nutritional and physical health education. DePaul will also partner with medical providers and community groups to increase awareness of obesity and diabetes in through older adults educational programming focused on the aging population.

#### **Behavioral/Mental Health**

DePaul will continue the mental health initiatives identified in the previous CHNA through offering support groups and community education. Referrals to local community service boards by the emergency department Life Coaches and the Bon Secours Care-A-Van will also continue. In addition, DePaul will actively participate in coalitions addressing behavioral/mental health, especially in the areas of opioid abuse and chronic health conditions.

The hospital completed its prior CHNA for tax year ending August 31, 2019, and its implementation strategy will be approved by the Board and in place by January 15, 2019. In order to align all hospital year-ends within the Bon Secours Mercy Health, Inc. system, a short period CHNA for tax year September 1, 2019 to December 31, 2019 is being prepared. The identified significant and prioritized health needs remain consistent from the prior CHNA. The hospital has not taken any actions towards the CHNA completed as of August 31, 2019 as its implementation strategy is still in development and not yet approved by the Board. Therefore, the hospital has included the actions taken in the previously filed CHNA for tax year ending August 31, 2016.



# **Facility Description**

Bon Secours DePaul Medical Center (DePaul) has served the Hampton Roads region for 163 years. The Hospital of St. Vincent de Paul, Norfolk's first public hospital, was incorporated by the Virginia Legislature on March 3, 1856. The eightroom hospital served 100 patients in its first year. By the 1970's, DePaul Hospital had established itself as a state-of-the-art 366-bed full-service hospital, providing a comprehensive array of inpatient and ambulatory diagnostic and treatment services. In 1996, DePaul Hospital was transferred from the Daughters of Charity National Health System-

Southeast to Bon Secours Health System, Inc. With the transfer, the facility was renamed Bon Secours DePaul Medical Center. DePaul is now a 198bed not-for-profit, acute care facility licensed in the state of Virginia and serving approximately 698,000 residents mostly originating from the cities of Norfolk, Virginia Beach. DePaul provides a comprehensive array of inpatient and outpatient services.



The Bon Secours Cancer Institute. located on the DePaul campus is Comprehensive designated as а Community Cancer Program by the Commission on Cancer of the American College of Surgeons. The Cancer Institute provides access to the entire continuum of cancer care, including medical oncology, surgery, radiation advanced therapy and diagnostic services. Patient navigators provide support, education and services.

DePaul's Center for Birth is the region's only Midwifery Center with spacious rooms, queen-size beds, and Jacuzzi tubs for laboring. The Level II neonatal intensive care unit (NICU) is staff with qualified professionals to provide specialized care.

Orthopedic services at DePaul offer access to inpatient physical therapy, transitional care center, home care services, and outpatient physical therapy through InMotion Physical Therapy. The specialized Joint Center offers large, private rooms and access to comprehensive educational resources both before and after surgery.

DePaul works with sister facilities Bon Secours Maryview Medical Center, in Portsmouth, and Mary Immaculate Hospital, in Newport News, to support highly complex surgical specialties.

# Access to Health Care Profile

This Access to Health Profile provides health service data gathered from multiple publicly available data resources.

## **Provider to Residents Ratios**

Access to health care services is a key factor in the health of a community. A major contributing factor in health care accessibility is the burden of care placed on a provider. The following table depicts the ratio of provider/residents in Norfolk and Virginia Beach. The ratios for the state are also given for comparison. This data table highlights a disparity in provider to resident ratios between the two cities and across provider types.

Ratio of Provider to Residents (2016) <sup>1</sup>					
	Norfolk Virginia Beach Virginia				
Primary Care	1,030:1	1,340:1	1,310:1		
Dental Care	1,220:1	1,320:1	1,470:1		
Mental Health	530:1	640:1	630:1		

# HealthProfessionalShortageArea/Medically Underserved Area

The U.S. Health Resources and Services Administration (HRSA) defines a Health Professional Shortage Area (HPSA) designation as one that identifies a geographic area, population group or facility as having a shortage of primary care physicians. As of 2016, Norfolk has been designated a Primary Care HPSA. As of 2017, Norfolk has been designated as a Mental Health HPSA. HRSA designates geographic areas or defined populations as "medically underserved" based on the presence of particular health and socioeconomic risks in addition to provider shortages. The criteria for designation include too few primary care providers, high infant mortality, high poverty, and/or high elderly population rates. At least one subsection of Norfolk had a Medically Underserved Area (MUA) designation.<sup>2</sup>

## **Demographics Data Profile**

The health of a community is largely connected to the demographics and social aspects of its residents, which can be a useful indicator of health concerns. Demographic studies of a population are based on factors such as age, race, sex, economic status, education levels, and employment rates, among others. The physical environment in which individuals live, learn, work, play, and grow old also has a great impact on their health and quality of life. These cultural and environmental conditions are also known as "Social Determinants of Health".

<sup>&</sup>lt;sup>1</sup> www.CountyHealthRankings.org

<sup>&</sup>lt;sup>2</sup> http:// hrsa.gov/shortage/index.html



Some key findings in the DePaul community's demographics data <sup>3</sup> include:

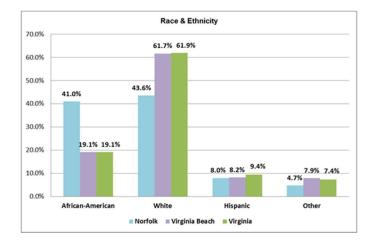
## **Population**

It has been well established that race and ethnicity are key factors in health disparities. For example, life expectancy, death rates and infant mortality rates are all less favorable among African American populations as compared to other ethnic populations. In 2009, African Americans in the United States had the highest mortality rates from heart disease and stroke as compared to any other ethnic group. Additionally, infants born to African Americans have the highest infant mortality rates, more than twice the rate for Whites in 2008. While certain health indicators such as life expectancy and infant mortality have been slowly improving, many minority race groups still experience a disproportionately greater burden of preventable disease, death, and disability.<sup>4</sup>

- Norfolk's population is predominantly White and African American. Compared with Virginia as a whole, Norfolk has a lower percentage of White population with and a significantly higher percentage of African American population.
- Virginia Beach population is predominantly White. Virginia Beach

is equivalent to Virginia's percentage of White and African American.

 There is a slightly lower percentage of Hispanics in Norfolk and Virginia Beach compared to Virginia. Norfolk has a lower percentage of Other populations than Virginia Beach and Virginia. Virginia Beach has a slightly higher percentage of Other populations than Virginia.



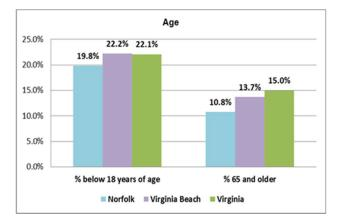
Older adults are at higher risk for developing chronic illnesses such as Diabetes Mellitus, Arthritis, Congestive Heart Failure and Dementia, and this proves to be a burden on the health care system. The first of the "baby boomer generation" (adults born between 1946 and 1964) turned 65 in 2011 and has resulted in an aging population nationwide. It is estimated that by the year 2030, 37 million older adults nationwide will be managing at least one chronic condition. Chronic conditions

<sup>&</sup>lt;sup>4</sup> MinorityHealth.hhs.gov, HHS Disparities Action Plan



contribute to the leading causes of death among older adults. Additionally, older adults often experience higher rates of hospitalizations and low-quality care.<sup>5</sup>

- Norfolk is comprised of fewer children under the age of 18 than Virginia Beach and Virginia, which are statistically equal.
- Norfolk has fewer older adults (65+) than Virginia Beach and Virginia. Virginia Beach has fewer older adults than Virginia.



The Weldon Cooper Center for Public Service estimates that the community's older population will steadily increase through 2040 to over 76,000 people, while the population growth rate of <19 and 20-64 year olds will decrease below that of the older population.<sup>6</sup> These data are reflective of the "baby boomer

<sup>5</sup> www.healthypeople.gov/topicsobjectives/topic/older-adults

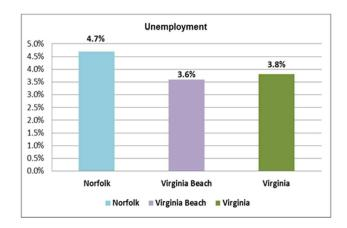
http://www.coopercenter.org/demographics/virgi nia-population-projections

generation" moving into older adulthood nationwide.

### **Unemployment/Median Income**

An association exists between unemployment and mortality rates, especially for causes of deaths that are attributable to high stress (cardiovascular diseases, mental and behavioral disorders, suicide, and alcohol and tobacco consumption related illnesses).<sup>7</sup>

 Unemployment rates in the Norfolk are higher than those in Virginia Beach and Virginia, with Virginia Beach slightly lower than Virginia.

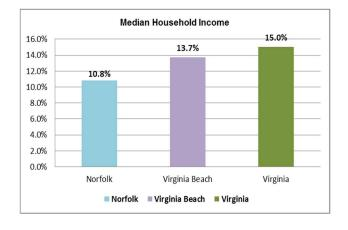


 Norfolk's median income is significantly lower than Virginia Beach and Virginia, which are almost equal.

<sup>7</sup> Backhans and Hemmingsson, 2011, Lundin et al., 2014, Garcy and Vagero, 2012, Browning and Heinesen, 2012, Montgomery et al., 2013, Davalos et al., 2012, Deb et al., 2011 and Strully, 2009.

<sup>6</sup> 





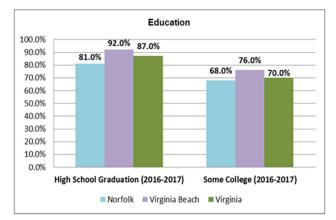
## **High School Graduation**

A direct correlation exists between low levels of education and high poverty rates. High poverty rates in turn have an adverse effect on a community's health outcomes.

The Healthy People 2020 goal for Education Level/Graduation Rates aims for at least 97.9% of students attending public schools graduate with a regular diploma four years after starting 9<sup>th</sup> grade<sup>8</sup>. Graduation rates for Norfolk and Virginia Beach have increased since 2014-2015. At that time, Norfolk and Virginia Beach graduation rates (78.9% and 88.5%, respectively) were lower than the Healthy People 2020 goal (82.4%) and Virginia's (89.9%) rate.<sup>9</sup>

 High school graduation rates in Norfolk are lower than those in Virginia Beach and Virginia. Virginia Beach rates are higher than Virginia.

<sup>8</sup> www.healthypeople.gov, Educational-and-Community-Based-Programs • The same is true of those with some college.



#### **Uninsured Population**

Research shows that high rates of health insurance coverage positively impact a community's overall health status. Access to health care services improves quality of life, school and work productivity and overall rates.<sup>10</sup>

The Healthy People 2020 goal for Health Insurance aims for 100% of the population having some form of health insurance coverage<sup>11</sup>.

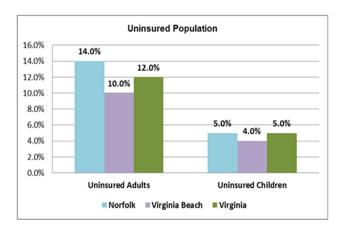
- Norfolk has a higher percentage of uninsured adults than Virginia and the Virginia Beach percentage is lower than Virginia.
- The percentage of uninsured children in Norfolk, Virginia Beach, and Virginia are statistically equal.

<sup>&</sup>lt;sup>9</sup> www.CountyHealthRankings.org

<sup>&</sup>lt;sup>10</sup> www.healthypeople.gov, Access to Health Services

<sup>&</sup>lt;sup>11</sup> www.healthypeople.gov, Foundation Health Measures; General Health Status





## **Healthy Lifestyles**

Consumption of unhealthy foods, lack of exercise opportunities and other healthy cultures, negative has an adverse impact on community. а Increased access to exercise opportunities and healthy foods is a critical prevention strategy to alleviate this economic burden.<sup>12</sup> Low levels of physical activity are correlated with several disease conditions such as obesity, Type 2 Diabetes, cancer, stroke, hypertension, cardiovascular disease, and premature mortality. The physical activity goal set by Healthy People 2020 states that no more than 32.6% of the adult population (age 20+) report that they engages in no leisure-time physical activity<sup>13</sup>. The following table provides food and physical activity data for the Mary Immaculate community.<sup>14</sup>

 In Norfolk, the Food Environment Index and percentages for Food Insecurity and Access to Exercise are worse than the data reported for Virginia Beach and Virginia. The percentage for Physical Activity is statistically the same as Virginia Beach and Virginia.

 In Virginia Beach, the Food Environment Index is slightly higher (better) than Virginia's. Percentages for Food Insecurity and Physical Activity are statistically equal. The Access to Exercise percentage in Virginia Beach is also significantly higher (better) compared to Norfolk and Virginia.

Measure and Definition of Measure	Norfolk	Virginia Beach	Virginia
Food Environment Index Factors that contribute to a health food environment, 0 (worst) to 10 (best)	6.5	8.7	8.9
Food Insecurity Percentage of population who lack adequate access to food	19%	10%	11%
Physical Inactivity Percentage of adults aged 20 and over reporting no leisure-time physical activity HP2020 Goal – 32.6%	23%	22%	22%
Access to Exercise Percentage of population with adequate access to locations for physical activity	89%	97%	82%

# Social Indicators of Health Related to Children

To understand the health needs and attitudes towards health in a community it is imperative to study the social indicators of health related to children. The table provides risk factor data

<sup>&</sup>lt;sup>12</sup> www.stateofobesity.org/healthcare-costsobesity

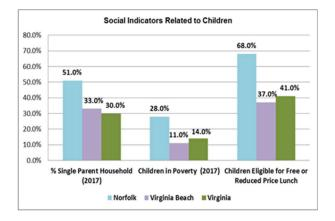
<sup>&</sup>lt;sup>13</sup> www.healthypeople.gov, Physical Activity

<sup>&</sup>lt;sup>14</sup> www.CountyHealthRankings.org



specific to children (<18 years old) in Norfolk and Virginia Beach.<sup>15</sup>

- The percentage of children in single parent households in Norfolk is well above the percentage in Virginia Beach and Virginia.
- The percentage of children living in poverty is significantly lower than Virginia Beach and Virginia.
- The percentage of children eligible for free or reduced price lunch in Norfolk is also significantly higher than the percentage in Virginia Beach and Virginia.
- The percentage of children living in poverty and children eligible for free or reduced price lunch is lower in Virginia Beach than Virginia.



# Health Conditions and Disease Data Profile

The Health Conditions and Disease Data Profile for DePaul community of Norfolk and Virginia Beach can be found in this section of the CHNA. This data provides a quantitative profile of the community based on a wide array of community health indicators. compiling and analyzing data from multiple sources. This CHNA focuses on health indicators for which data sources were readily available possible and whenever provides comparison to the Commonwealth of Virginia overall and the Health People 2020 goals. Additional health behaviors and social determinants of health have been identified as key contributors to the overall health of a community. Adult Smoking, Adult Obesity and Excessive Drinking are indicators with national goals from the Center of Disease Control's (CDC) initiative Healthy People 2020 as indicated in the following table.

#### **Overall Mortality Data**

Healthy People 2020 objectives define mortality rate goals per 100,000 populations for a number of health problems.<sup>16</sup> A selection of the Healthy People 2020 mortality targets is as follows:

Healthy People 2020 Mortality Targets

<sup>16</sup> www.healthypeople.gov/2020/topicsobjectives

<sup>15</sup> www.CountyHealthRankings.org



Overall Concer	161.4 deaths per
Overall Cancer	100,000 population
Breast (female) Cancer	20.7 deaths per
Diedst (leilidie) Galicei	100,000 females
Lung Cancer	45.5 deaths per
	100.000 population
Prostate Cancer	21.8 deaths per
	100,000 males
Colon (colorectal) Cancer	14.5 deaths per
	100,000 population
Heart Disease	103.4 deaths per
	100,000 population
Stroke	34.8 deaths per
	100,000 population
Diabetes	66.6 deaths per
	100.000 population
Infant	6.0 infant deaths per
	1,000 live births
Neonatal Deaths (28 days)	4.1 neonatal deaths per
	1,000 live births
Drug Related	11.3 drug-induced
	deaths per 100,000
Violence	5.5 homicides per
	100,000 population
Injuries	36.4 deaths per
	100.000 injuries

In 2013, the DePaul community had a total of 3,645 deaths attributable to the leading 10 causes of mortality in the region as listed in the following tables. The three leading causes of death in Norfolk and Virginia Beach are: 1) Heart Disease, 2) Cancer, and 3) Stroke.

The following table provides the number of deaths attributable to each of the top 10 causes of death for Norfolk and Virginia Beach.<sup>17</sup>

	Norfolk	Virginia Beach
Diseases of the Heart	451	586
Cancer	383	728
Cerebrovascular Diseases (Stroke)	103	149
Unintentional Injury	103	142
Chronic Lower Respiratory Diseases	99	128
Nephritis & Nephrosis (Kidney Disease)	65	69
Septicemia	50	66
Diabetes	49	81
Alzheimer's Disease	42	69
Chronic Liver Disease	31	39

## Key Findings

In this section, we highlight the top five health concerns raised by health indicators as well as by the Community Health Survey.

This analysis is listed in order of priority based on the Community Health Needs Assessment Survey (Survey) to highlight how these concerns or the services addressing these concerns are perceived by the community and key stakeholders.

Leading 10 Causes of Mortality by Total Number of Deaths (2013)

<sup>&</sup>lt;sup>17</sup> www.vdh.virginia.gov/healthstats/Norfolk13



#### **Behavioral/ Mental Health**

Behavorial/Mental health disorders are conditions characterized health by alterations in thinking, mood, and/or behavior that are associated with distress functioning. and/or impaired Behavioral/Mental health disorders contribute to a number of health problems, including disability, pain and death. Behavioral/Mental health and physical health are closely connected. Mental illesses, such as depression and affect people's anxiety, abilitv to health-promoting participate in behaviors.

According to the National Institute of Mental Health (NIMH), an estimated 46.6 million American adults (approximately 1 in 5) were diagnosed with any mental illness (AMI) in 2017. The prevalence of AMI was higher among women than men. The prevalence of AMI was also highest among adults reporting two or more races, followed by White adults.

Additionally, suicide is the 10<sup>th</sup> leading cause of death (40,000 deaths) in the United States, moving from 11<sup>th</sup> leading cause (30,000 deaths) as reported in the 2016 CHNA. According to Healthy People 2020, the baseline suicide rate nationwide is 11.3 per 100,000. Healthy People 2020's goal is to reduce this by 10% to a rate of 10.2 per 100.000.<sup>18</sup> The hospitalization rate due to mental health was significantly higher in Norfolk than Virginia Beach and Virginia. Virginia Beach was slightly higher.<sup>19</sup>

Health Issue	Norfolk	Virginia Beach	Virginia	HP2020 Target
Suicide Mortality Rate (per 100,000) 2017	10.9	9.7	11.8	10.2
Hospitalization Rate due to Mental Health (per 10,000) 2014-2106	70.8	58.8	52.4	-

The table below shows a higher percentage of Norfolk reported poor mental health days compared to Virginia Beach and Virginia. Norfolk also has a higher percentage of those reporting frequent mental destress than Virginia. Virginia Beach had a lower percentage than Virginia.<sup>20</sup>

lealth Issue	Norfolk	Virginia Beach	Virginia	HP2020 Target
Average Number of Poor mental health Jays (2016)	3.8	3.4	3.4	-
<sup>-</sup> requent Mental Distress (2016)	12.3%	10.2%	11.0%	

Norfolk and Virginia Beach survey respondents prioritized Behavioral/Mental Health in the top ten health concerns. Behavioral/Mental Health Services were rated as the second most important for the Services that Needs Strengthening question by key stakeholders and the community.

<sup>&</sup>lt;sup>18</sup> www.nimh.mih.gov/health

<sup>&</sup>lt;sup>19</sup> www.ghrconnects.org

<sup>&</sup>lt;sup>20</sup> www.ghrconnects.org



### Adult Obesity

Obesity is a measure defined as the percentage of adults aged 20 and older who have a body mass index (BMI) equal to or greater than 30. The obesity target set by Healthy People 2020 is that no more than 30.5% of the population is obese.<sup>21</sup>

The table illustrates that 32% of Norfolk residents are obese, which is a decrease of 3% since 2011. Virginia Beach's obesity rate is equal to Virginia and lower than HP2020 goals; however, it is an increase of 1% over 2011.

Health Issue	Norfolk	Virginia Beach	Virginia	HP2020 Target *
Obesity (% ) 2015	32.0%	29.0%	29.0%	30.5%
Physical Inactivity (%) 2015	23.0%	22.0%	22.0%	32.6%

Physical inactivity in Norfolk, Virginia Beach and Virginia is significantly lower than HP2020 goals, although Virginia Beach has a 1% increase over 2011.<sup>22</sup>

Key stakeholder and community survey respondents identified Overweight/Obesity as second in the top ten health concerns. It was not identified in the top ten Services that Need Strengthening.

#### Alcohol/Substance Abuse

In November 2016, Virginia State Health Commissioner, Dr. Marissa Levine, declared a Public Health Emergency for Virginia as a result of the opioid addiction epidemic in an effort to lower the death rate and prevent deaths from opioid addiction.

Opioid deaths have have significantly increased in Norfolk and Virginia Beach since 2013. In 2013, the death rate due to Fentanyl/Heroin in Norfolk was 6.9 per 100,000 and Virginia Beach was 6.7. Narcan adminstration by emergency medical services was 2.4 per 100,000 in Norfolk. Narcan use was significantly higher in Virginia Beach at 21.6 per 100,000.<sup>23</sup>

The table on the next page shows the death rates for drug overdose. Fentanyl/Heroin overdose. and prescription drug overdose death rate for Norfolk and Virginia Beach..<sup>24</sup> The drug overdose death rate for Norfolk (24 per 100,000) is significantly higher than the Virginia rate of 16 per 100,000. Virginia Beach is slightly higher at 17 deaths per 100.000. The death rate due to Fentanyl/Heroin is significantly higher than Virginia Beach and Virginia. The death rate for Virginia Beach is slightly lower than that of Virginia. The death rate

<sup>&</sup>lt;sup>21</sup> www.healthypeople2020.gov

<sup>&</sup>lt;sup>22</sup> www.CountyHealthRankings.org

<sup>&</sup>lt;sup>23</sup> www.ghrconnects.org

<sup>&</sup>lt;sup>24</sup> www.ghrconnects.org



due to prescription opioid overdose is higher in Norfolk and Virginia Beach than Virginia. Virginia Beach is slightly higher than Norfolk. Narcan administration for emergency medical services has significantly increased in Norfolk (47.3 per 100,000) and Viginia Beach (45.5 per 100,000) since 2013 (2.4 and 21.6 respectively).

Health Issue	Norfolk	Virginia Beach	Virginia
Drug Overdose Deaths (per 100,000) 2015-2017	24.0	17.0	16.0
Death Rate due to Fentanyl/Heroin Overdose (per 100,000) 2017	18.8	10.4	11.0
Death Rate due to Prescription Opioid Overdose (per 100,000) 2017	6.5	7.5	5.9
EMS Narcan Administration Rate (per 100,000) 2017	47.3	45.5	53.9

The following table illustrates the percentage for excessive drinking is higher Norfolk (21.1%) and Virginia Beach (22.0%) than Virginia (17.4%), with Virginia Beach slightly higher than Norfolk.

While the percentages for adults who binge drink are statistically equivalent for Norfolk and Virginia Beach, they are higher than the HP2020 Target of 24.2%. Deaths due to alcohol-impaired driving are higher in Norfolk and Virginia Beach compared to Virginia.<sup>25</sup>

Health Issue	Norfolk	Virginia Beach	Virginia	HP2020 Target
Excessive Drinking (2016)	21.1%	22.0%	17.4%	25.4%
Adults who Binge Drink (2015)	18.4%	18.9%	-	24.2%
Alcohol-impaired Driving Deaths (2013- 2017)	36.0%	39.0%	31.0%	-

Community and key stakeholder survey responses placed Substance/Alcohol Abuse as the number three health concern. It was also in the top ten Services that Need Strengthening for both respondent groups.

#### **Heart Conditions**

Heart Disease is the leading cause of death in the United States and globally. In 2013, nearly 801,000 deaths in the United States resulted in heart disease, stroke and other cardiovascular diseases. One out of every three deaths in the United States in 2013 could be attributed to these causes.<sup>26</sup> Stroke is the second leading cause of death globally, and the fifth leading cause of death in the United States. In 2010 alone, the United States incurred more than \$500 billion in health care expenditures and related expenses as a result of heart disease and stroke. Stroke is also a leading cause of disability in the United States.

Healthy People 2020 mortality goals for Heart Disease and Stroke include the following:

<sup>26</sup> www.heart.org/idc/groups/ahamah-public

<sup>&</sup>lt;sup>25</sup> www.ghrconnects.org



Healthy People 2020				
Heart Disease & Stroke Mortality Goals				
Heart Disease 103.4 deaths per 100,000 population				
Stroke	34.8 deaths per 100,000 population			

The leading modifiable (controllable) risk factors for heart disease and stroke are high blood pressure, high cholesterol, cigarette smoking, diabetes, poor diet, physical inactivity, and overweight/obesity.

The following table displays Stroke and Heart Disease Mortality for Norfolk and Virginia Beach<sup>27</sup> Since 2013, Norfolk's rate of heart disease mortality declined by 37.8. The rate of heart disease mortality in Virginia Beach declined 11.9 since 2013. Norfolk's heart disease mortality rate is significantly higher than Virginia Beach and Virginia. The rate of heart disease mortality in Virginia Beach is lower than that of Virginia.

Health Issue	Norfolk	Virginia Beach	Virginia	HP2020 Target *
Stroke Mortality Rate (per 100,000) 2017	46.9	36.0	31.8	34.8
Heart Disease Mortality Rate (per 100,000) 2017	178.0	126.6	133.1	

High blood pressure is the number one risk factor for stroke that can be corrected. High blood pressure can also lead to heart attack, heart failure, and atherosclerosis. One in three adults has high blood pressure in the United States. The prevalence of high blood pressure in Norfolk and Virginia Beach is below that of the United States; however, it is above the Healthy People 2020 goal. One in six adults has high blood cholesterol, one of the major risk factors for heart disease. The prevalence of high cholesterol in Norfolk and Virginia Beach is below that of the United States <sup>28</sup>

Health Issue	Norfolk	Virginia Beach	United States	HP2020
High Blood Pressure Prevalence (2015)	30.3%	29.5%	31.9%	26.9%
High Cholesterol Prevalence: Adults (2015)	30.9%	33.8%	37.1%	

Key stakeholders and the community identified Heart Conditions as the fourth top concern. Heart Conditions was not listed in the top ten Services that Need Strengthening by either Survey group.

#### Diabetes

Diabetes is a leading cause of death in the United States. Diabetes can have a harmful effect on most of the organs in the human body and can cause renal failure, lower-extremity amputation, and blindness among adults. It can also cause stroke and neuropathy.<sup>29</sup>

Since 2013, Norfolk's diabetes mortality rate decreased 3.8%; however, it

<sup>&</sup>lt;sup>27</sup> www.ghrconnects.org

<sup>&</sup>lt;sup>28</sup> www.ghrconnects.org

<sup>29</sup> www.ghrconnects.org



remains higher than that of Virginia Beach and Virginia, which decreased 3.9% and 0.7% respectively in the same period.<sup>30</sup>

Health Issue	Norfolk	Virginia Beach	Virginia
Diabetes Mortality Rate (per 100,000)	21.0	14.5	17.6
2017			

Since 2014, the percentage of adults with diabetes has increased; however, both cities are below the percentage of adults with diabetes in the United States.

The table below shows data around diabetes rates and hospitalization.<sup>31</sup> The rate of hospital discharges in Norfolk for diabetes without complication is higher than Virginia's, while Virginia Beach's rate is lower. The rates for Norfolk and Virginia have increased 2% and 1.4% respectively since 2013.

Health Issue	Norfolk	Virginia Beach	United States
Adults with Diabetes (2016)	9.9%	8.8%	10.8%
Hospitalization Rate due to Diabetes: Adults (per 10,000) 2014-2016	28.1	14.4	17.1

Diabetes was rated as the number five health concern by key stakeholders and community Survey respondents. It was also in the top five as a Services that needs Strengthening (Chronic Disease Services subcategory).

# **Other Key Findings**

This section provides an overview of other key findings and perceptions of health within the DePaul Medical Center community, which includes the cities of Norfolk and Virginia Beach. It combines and compares data from the Community Health Needs Assessment with an analysis of secondary data.

In addition to the top ten health concerns, the Survey asked participants to select the top five most important options from a list of approximately 25 choices. The questions asked about health concerns for children and teens (ages 0-17), healthcare services that need strengthening, access to healthcare barriers, and community assets that need strengthening in their community.

# Services that Need Strengthening - Adults

The top ten Services that Need Strengthening based on key stakeholder and community participants are listed below. It is interesting to note that eight of the top ten services were selected on both surveys. Dental/Oral Health and Public Health Services were among the top ten for community participants.

<sup>&</sup>lt;sup>30</sup> www.ghrconnects.org

<sup>&</sup>lt;sup>31</sup> www.ghrconnects.org



Access to Care and Primary Care Services were included in the key stakeholder top ten Services that Need Strengthening.

- Behavioral/Mental Health
- Health Insurance Coverage
- Access to Care
- Aging Services
- Alcohol/Substance Abuse Services
- Chronic Disease Services
- Dental/Oral Health Services
- Care Coordination & Transitions of Care
- Health Promotion & Prevention Services
- Public Health Services

# Services that Need Strengthening – Children and Teens (ages 0-17)

As with the top ten Services that Need Strengthening Adults. Behavioral/Mental Health Services is listed as the most important service by both key stakeholder and community participants. In addition, eight of the top ten Services that Need Strengthening for children were selected on both Survey participants. Self Management Services and Social Services were included in the key stakeholder top ten selections. Primary Care, Public Health Services and Social Services were in the top ten for community participants. Community Survey participants rated Child Abuse Treatment Services and Alcohol/Substance Abuse Disorders equally.Key Stakeholders rated Dental/Oral health Services and SelfManagemant Services equally. Much of the quantitative data around children and teens is limited due to confidiality; therefore, much of the information in this section and the next are primarily qualitative based on comments included on the Surveys and the Community Dialogues.

The list of the top eleven Services that Needs Strengthening – Children and Teens is below.

- Behavioral/Mental Health
- Health Insurance Coverage
- Parent Education & Prevention Programs
- Child Abuse Prevention & Treatment
- Foster Care
- Alcohol/Substance Abuse Disorders
- Self-Management Services
- Public Health Services
- Dental/Oral Health Services
- Care Coordination & Transitions of Care
- Primary Care

#### Health Concerns – Adults

In the Key Findings section, the top five health concerns were discussed. The remaining health concerns were identified by community and key stakeholder survey participants among the top ten.

## Cancer

Cancer has been identified as the second greatest cause of death nationwide, with Heart Disease being number one.



According to data from the National Cancer Institute cancer rates (2011 -2015)<sup>32</sup> in Norfolk fell and remained steady in Virginia Beach. However, cancer remains a leading cause of death in the DePaul Medical Center service area.

The following table provides the five-year total mortality/rates by cancer type for Norfolk and Virginia Beach compared to Virginia.<sup>33</sup> Since 2000, mortality rates for breast, colon, lung and prostate cancer have been dropping steadily in both Norfolk and Virginia Beach. With the exception of the lung cancer rate in Norfolk, these rates are all within a couple of points of the Healthy People 2020 (HP2020) target. Rates for colon and prostate cancer in Virginia Beach have already been met and dropped below the HP2020.

Cancer Mortality Rates 2011 -2015 (per 100,000)					
	Norfolk	Virginia Beach	Virginia	HP2020	
Colon Cancer	14.6	12.8	14.0	14.5	
Lung Cancer	50.0	45.0	44.0	45.5	
Prostate Cancer	27.9	18.8	20.2	21.2	
Breast Cancer	28.5	23.1	21.8	20.7	

The following tables provide total mortality/rates per 100,000 by cancer

incidencerates

type for Norfolk and Virginia Beach (2011 -2015) compared to Virginia<sup>34</sup>.

## Colon Cancer

Since 2007, Norfolk Colon Cancer Mortality rates have steadily decreased; however, remain higher than Virginia and the Healthy People 2020 target. Virginia Beach rates slightly increased from 2008-2012. Virginia Beach mortality rates are lower than Virginia and the HP2020 target.

Colon Cancer Mortality (rate per 100,000)					
	2007-2011 2008-2012 2011-2015				
Norfolk	17.4	15.0	14.6		
Virginia Beach	12.6	12.5	12.8		
Virginia	15.4	14.9	14		
HP2020	14.5	14.5	14.5		

#### Lung Cancer •

Since 2007, Lung cancer mortality rates in Norfolk and Virginia Beach steadily decreased. have Luna cancer is the second most commonly diagnosed cancer (excluding nonmelanoma skin cancer) and a leading cause of cancer death among both men and women in the United States. Cigarette smoking is the strongest risk factor for lung cancer. Other risk

<sup>&</sup>lt;sup>32</sup> www.statecancerprofiles.cancer.gov/

<sup>&</sup>lt;sup>33</sup> www.ghrconnects.org

<sup>&</sup>lt;sup>34</sup> www.ghrconnects.org



factors include exposure to secondhand smoke, radon, and asbestos.<sup>35</sup>

Lung Cancer Mortality (rate per 100,000)						
	2007-2011 2008-2012 2011-2015					
Norfolk	55.9	53.4	50.0			
Virginia Beach	47.5	47.1	44.0			
Virginia	49.5	48.2	44			
HP2020	45.5	45.5	45.5			

## **Prostate Cancer**

- Prostate cancer mortality rates in Norfolk decreased between 2007 and 2012; however, the rates increased by 2015. Norfolk rates are above Virginia rates and the Healthy People 2020 target. Virginia Beach rates have steadily decreased and are below HP2020 goals.
- The strongest risk factors for developing Prostate cancer are age, race/ethnicity, and family history.<sup>36</sup> Prostate cancer is the most commonly diagnosed cancer (excluding non-melanoma skin cancer) and the second leading cause of cancer death among men in the United States.

Prostate Cancer Mortality (rate per 100,000)					
2007-2011 2008-2012 2011-2015					
Norfolk	26.2	24.7	27.9		
Virginia Beach	21.0	20.7	18.8		
Virginia	23.5	22.4	20.2		
HP2020	21.2	21.2	21.2		

## Breast Cancer

• Breast cancer is the most commonly diagnosed cancer (excluding nonmelanoma skin cancer) and a leading cause of cancer death among women in the United States. Between 2007 and 2012, Breast cancer mortality rates in Norfolk steadily decreased; however, they increased by 2015. Beach Virginia mortality rates remained steady since 2007. Both cities are above Virginia rates and the HP2020 target.

Breast Cancer Mortality (rate per 100,000)					
	2007-2011 2008-2012 2011-2015				
Norfolk	24.1	23.8	28.5		
Virginia Beach	23.1	23.3	23.1		
Virginia	23.4	22.7	21.8		
HP2020	20.7	20.7	20.7		

Both key stakeholders and the community survey respondents rated Cancer in the top 10 health concerns. They did not include Cancer in the top ten Services that need strengthening.

35

www.cancercoalitionofvirginia.org/VirginiaCance rData

<sup>&</sup>lt;sup>36</sup> www.cancercoalitionofvirginia.org



#### **Violence in the Community**

Violent crimes are defined as physical offenses and confrontations between individuals, including homicide, forcible rape, robbery, and aggravated assault. High levels of violent crime result in feelings of being unsafe and may deter people from engaging in healthy behaviors such as exercising outdoors.

The following table shows the violent crime rates in Norfolk and Virginia Beach.<sup>37</sup> Since the last reporting period (2012-2014), the general violent crime rate in Norfolk and Virginia Beach has increased. Norfolk's violent crime rate is significantly higher than Virginia and Virginia. Norfolk homicides are also significantly higher than Virginia; Virginia Beach homicides are slightly lower. Firearm fatalities in Norfolk are also much higher than Virginia Beach and Virginia.

Health Issue	Norfolk	Virginia Beach	Virginia
Violent Crime Rate (per 100,000) 2014- 2016	603.0	152.0	207.0
Homicides (2011-2017)	13.0	4.0	5.0
Firearm Fatalities (2011-2017)	19.0	10.0	11.0

Community Survey respondents listed Violence in the Community in the top five health concerns; it was in the top ten concerns for key stakeholders. It was not in the top ten Services that Need Strengthening.

#### Smoking/Tobacco Use

Tobacco use is the agent most responsible for avoidable illness and death in America. Almost half a million Americans die prematurely due to tobacco use. Exposure to secondhand smoke for non-smokers can cause a wide range of adverse health effects such as cancer, respiratory infections, and asthma. The percentage of adult smokers in Norfolk (20.0%) and Virginia Beach (17.1%) is higher than Virginia (15.0) and the Healthy People 2020 goal of 12.0%. However, the percentages have decreased since 2014 from 22.5% in Norfolk and 19.0% in Virginia Beach. 38

With a rate of 38.3 (per 100,000), Norfolk has some of the highest rates of chronic lower respiratory mortality across the Hampton Roads region; however, the rates have decreased by 14.4 (per 100,000) since 2014. The rates in Virginia Beach have been declining since 2010, with a 3.3 (per 100,000) decrease since 2014. Norfolk's rate is significantly higher than Virginia, while Virginia Beach is slightly lower than Virginia. In addition, the percentage of Norfolk residents and Virginia Beach who reported they had asthma has remained statistically steady since 2014.

<sup>&</sup>lt;sup>37</sup> www.countyhealthrankings.com

<sup>&</sup>lt;sup>38</sup> www.ghrconnects.org



Chronic obstructive pulmonary disease (COPD) refers to a group of diseases that cause breathing problems. The primary cause of COPD is tobacco use. The percentages of adults with COPD in Norfolk and Virginia Beach are statistically steady since 2014. Hospital utilization rates due to COPD and community acquired pneumonia in Norfolk are higher than Virginia, whiles Virginia Beach rates are lower. (See table on following page.)

	Norfolk	Virginia Beach	Virginia
Adults who Smoke (2016)	20.0%	17.1%	15.0%
Adults with COPD (2016)	5.8%	5.1%	
Hospitalization Rate due to COPD: Adults (per 10,000) 2014-2016	21.0	15.6	16.9

Asthma is a result of inflamed air passages which cause difficulty with breathing. It is one of the most common diseases of children and millions of adults in America. Exposure to cigarette smoke, among other allergens, can cause asthma. The percentage of people with asthma in 2016 in higher than Virginia Beach. While the Norfolk percentage increase slightly (.1%) since 2016, Virginia Beach remained the same. Since 2014, hospitalization rates due to asthma decreased in Norfolk by 10.1% and Virginia Beach 12.1%.<sup>39</sup>

Health Concern	Norfolk	Virginia Beach	Virginia
Adults with Current Asthma (2016)	9.6%	8.5%	
Hospital Utilization Rate due to Adult Asthma (per 10,000) 2014-2016	12.4	6.9	6.6

Lung cancer was addressed in a previous section; however, it is included in this section because tobacco use is the greatest risk factor for lung cancer.

	Norfolk	Virginia Beach	Virginia
Lung Cancer Mortality Rates (per 100,000) 2011-2015	50.0	44.0	44.0
Lung & Bronchus Cancer Incidence Rate (per 100,000) 2011-2015	74.7	69.9	58.9

Smoking/Tobacco Use was listed in the Survey top ten health concerns by key stakeholders and the community. It was not included in the top ten Services that Need Strengthening.

## Alzheimer's Disease/Dementia

Dementia is not a specific disease, but is an umbrella term for a group of symptoms describing a decline in mental abilities. Alzheimer's disease is a brain disease that increases over time and is the most common form of dementia. According to the Alzheimer's Association, Alzheimer's is the 6<sup>th</sup>

<sup>&</sup>lt;sup>39</sup> www.ghrconnects.org



leading cause of death in the United States and every 65 seconds someone develops the disease.<sup>40</sup> In 2017, 2,549 people died from Alzheimer's disease in Virginia. In Norfolk, the percentage of those diagnosed with Alzheimer's disease or dementia is 11.5%. The percentage for Virginia Beach is slightly better at 10.5%.<sup>41</sup>

Alzheimer's disease was selected in the top ten top concerns by key stakeholders on the survey. A related category of Aging Services was selected by both key stakeholders and the community for Services that Needs Strengthening.

## **Chronic Pain**

Chronic pain is pain that persists for weeks, months and years. There may have been an injury or illness, but the pain continues hurting after the initial condition heals. Some other causes of chronic pain are arthritis, osteoporosis, osteoarthritis, and rheumatoid arthritis, among others.

Arthritis is the number one cause of disability in the United States. More than 50 million adults have diabetes, a disorder of the joints, bones, muscles, and cartilage. Two of the most common types of arthritis are osteoarthritis and rheumatoid arthritis. Osteoarthritis is a degenerative joint disease. With osteoarthritis, a joint's cartilage breaks down and can cause bony overgrowth. Rheumatoid arthritis is an autoimmune disease that usually affects the small joints in the hands and feet. It can also affect other organs in the body.<sup>42</sup> Since 2014, the percentage of adults with arthritis has decrease in Norfolk by 1.3%. it has increased in Virginia Beach by 1.5% in the same time period.

Since 2017, the percentage of older adults diagnosed with rheumatoid arthritis or osteoarthritis has decreased in both Norfolk and Virginia Beach by 3.8% amd 3.4% respectively. Although the percentages are decreasing in both cities, they are still higher than Virginia.

# Health Concerns for Children and Teens (ages 0-17)

When asked about health concerns related to children and teens, eight of the top ten health concerns were included on both the key stakeholder and community Survey responses.

Key Stakeholders included Dental/Oral Care and Sexually Transmitted Infections in their top ten health concerns for children. The community included Smoking/Tobacco Use and Teen Pregnancy in the top ten.

```
<sup>42</sup> www.ghrconnects.org
```

<sup>&</sup>lt;sup>40</sup> www.alz.org

<sup>&</sup>lt;sup>41</sup> www.ghrconnects.org



The top ten health concerns for children and teens include:

- Behavioral/Mental Health
- Overweight/Obesity
- Bullying
- Alcohol/Substance Abuse
- Violence in the Home Child Abuse
- Violence in the Community
- Hunger
- Smoking/Tobacco Use
- Sexually Transmitted Infections
- Teen Pregnancy

## **Behavioral/Mental Health**

Emotions as children reach their teen years may be difficult to understand and manage. Teens may experience depression or volatile emotions leading to problems at home and school, eating disorders, drug abuse, among others. The following chart indicates the percentage of teen who feel sad or hopeless is the same in Norfolk, Virginia Beach, and Virginia at 25%. The hospitalization rate due to pediatric mental health has increased in Norfolk and Virginia Beach since 2012. Norfolk has experienced an increase of 26.6 hospitalizations and Virginia Beach has seen an increase of 20.3 hospitalizations. Both cities are significantly higher than Virginia with 29.9 hospitalizations.43

Health Issue	Norfolk	Virginia Beach	Virginia
Teens who Felt Sad or Hopeless (2013)	25.0%	25.0%	25.0%
Hospitalization Rate due to Pediatric Mental Health (per 10,000) 2014-2016	55.9	47.0	29.9

## **Overweight/Obesity**

Obesity in children and adults often leads to adult obesity. Health issues faced by obese or overweight youth often lead to more severe health problems when they become adults. There are many factors that contribute to childhood obesity such as lack of access to healthy foods, inactivity, medication, and their physical/social environment. In 2013, the latest measurement period, 33% of Norfolk's children and teens were overweight or obese, which is higher than Virginia Beach (28%) and Virginia (28%).44

## Bullying

Bullying can be physical or emotional. It can affect a child for life through lower self-esteem, depression, and suicide. The latest data around bullying is from 2013.The percentage of teens who reported being bullied in Norfolk (19%) is lower than Virginia Beach (20%) and Virginia (20%).

<sup>44</sup> www.ghrconnects.org

<sup>&</sup>lt;sup>43</sup> www.ghrconnects.org



### Alcohol/Substance Abuse

Research shows that teens who begin drinking alcohol at a young age tend to develop an alcohol dependency as they become adults more frequently than those who do not drink before age 21. In 2013, the most recent measurement year, Norfolk had the lowest percentage (26%) of teens who reported using alcohol. Twenty-nine percent (29%) of Virginia Beach teens reported using alcohol, which is 1% lower than Virginia.

#### Violence in the Home – Child Abuse

Child Abuse takes many forms – neglect, physical, sexual, and emotional – and can have long-term effects damaging self esteem, the abiity to form healthy relationships, and to function in a healthy manner. Norfolk saw a steady decrease in child abuse rates from 2011 to 2014 from 7.6 per 1,000 children to 5.5. Since 2014, the rate in Norfolk has significantly increased to 11. The rate in Virginia Beach has steadily decreased from 4.1 per 1,000 children to 2.8.

#### Hunger

Hunger can affect people from all walks of life and many Americans are one job loss or medical crisis from experiencing food insecurity. In the United States, one in six hildren may not know where there next meal will come from or when.<sup>45</sup> ood Insecurity results from a limited or uncertain availability of healthy foods. Scarce food resources can lead to health problems and arrested development. Children with food insecurity are at a greater risk of developing chronic diseases such as obesity, asthma, and anemia. Other risks may include hyperactivity, anxiety, and bullying.

The percentage of children with food insecurity in Norfolk is higher than Virginia Beach and Virginia. Norfolk's percentage has slightly decreased (0.9%) since 2013, while Virginia Beach's percentage has decreased 3.5%. The percentage in Virginia Beach is lower than Virginia. SNAP (Supplemental Nutrition Assistance Program) is a federal program that assists low-income families with purchasing healthy food. The percentage of children who are SNAP participants in Norfolk, Virginia Beach, and Virginia are close to being equivalent with Virgnia Beach being slightly higher than Norfolk and Virginia. The 2017 rates for both cities have steadily increased since 2013.46

	Norfolk	Virginia Beach	Virginia
Child Food Insecurity Rate (2016)	18.5%	12.7%	13.3%
Children who are SNAP Participants (2017)	45.4%	46.5%	44.8%

### Smoking/Tobacco Use

<sup>46</sup> www.ghrconnects.org

<sup>&</sup>lt;sup>45</sup> www.feedingamerica.org



Teens who start smoking are more likely to develop a long-term addition to tobacco than those who do not smoke. According to the Centers for Disease Control and Prevention, it is estimated that 5 million people under the age of 18 will die from smoking-related diseases, which have been reviewed in a previous section. As of 2013, the most recent data available, 18% of Norfolk teens reported using tobacco products. This is lower that the percentages for Virginia Beach (20%) and Virginia (20%).

## **Sexually Transmitted Infections**

Since 2013, diagnoses for Sexually Transmitted Infections (STIs) continue to increase. As seen in the table, the rate of STIs in Norfolk is significantly higher than Virginia Beach and Virginia.<sup>47</sup>

Health Issue	Norfolk	Virginia Beach	Virginia
Chlamydia Incidence (per 100,000) 2016	1316.2	604.5	471.6
Gonorrhea Incidence Rate (per 100,000) 2016	425.7	162.3	131.8
HIV Diagnoses Rate (per 100,000) 2017	31.8	13.3	-
HIV/AIDS Prevalence Rate (per 100,000) 2016	876.2	280.3	189.3

#### **Teen Pregnancy**

Since 2011, the teen pregnancy rate per 1,000 females ages 15 – 17 significantly decreased in Norfolk, Virginia Beach, and Virginia. Norfolk remains higher than Virginia Beach and Virginia.<sup>48</sup>

#### **Access to Health Services**

Survey participants were asked to select the top five barriers to accessing health services from a list eleven options. The number one barrier identified by key stakeholders and the community was Costs. The list of barriers to in order of priority is below.

- Costs
- Health Insurance
- Transportation
- Time Off from Work
- Understanding the Use of Health Services
- Childcare
- Location of Health Services
- No/Limited Home Support Network
- Lack of Medical Providers
- Discrimination
- No/Limited Phone Access

# Community Assets that Need Strengthening

There are many things that impact health outstide of the direct provision of healthcare. Survey participants were ask to select the top five community assets they felt need to be strengthened in their community. The list of the top en selected

<sup>&</sup>lt;sup>47</sup> www.ghrconnects.org





by key stakeholders and community participants in order of priority is below.

- Transportation
- Healthy Food Access
- Safe, Affordable Housing
- Affordable Childcare
- Social Services
- Social Services
- Homeless Services
- Senior Services
- Employment Opportunities
- Safe Play & Recreation Spaces
- Neighborhood Safety

## **Identifying Needs**

This report has highlighted health issues and services that are being effectively addressed by the DePaul community, as well as health issues that may need additional focus in the future.

Both the Survey and secondary data analysis identify important areas to consider prioritizing in the community health improvement planning process. The community and environmental factors highlighted by the community as concerns are important issues that should be considered when planning initiatives or programs to address any of the key health issues. A total of 11 focus group meetings called Community Dialogues were held in the Hampton Roads region in which 283 individuals participated. The purpose of the meetings was to elicit feedback from community members about publically available health data describing health conditions in the service area and to review the online survey results to further explore the findings. The list of Community Dialogues and attendance is in Appendix II.

Six Community Dialogues were held in Norfolk and Virginia Beach in which 108 individuals participated. The meetings community members began with participating in a matrix exercise in which they selected the three most important of the top ten health concerns identified in the Survey. Following matrix exercise, a presentation explaining the CHNA process was shown. For sessions with larger numbers in attendance. participants were then divided into groups to discuss the top concerns identified in the matrix exercise. Smaller sessions were discussed as a single group. Breakout session facilitators lead the discussions with the following questions: Why are these issues? What is causing the issues? What can be done to address the issues? Comments were written down by a staff member or volunteer.

#### **Community Dialogues**

## **Prioritization Process**



### **Method for Prioritization**

DePaul Medical Center's senior leadership team met to review primary and secondary data gathered through the CHNA process (community community meetings, and kev stakeholder surveys, and meetings with regional health systems and departments). health The team evaluated each of the top ten health concerns and services that need strengthening identified, the hospitals strategic goals, services currently provided, available hospital resources, and the current CHNA Implementation Plan's progress. After narrowing the top ten health concerns to the top five identified by both the community and key stakeholders, the team then determined the areas in which they could have the greatest impact.

Based on the above information and processes, DePaul will focus the CHNA Implementation Strategy on Substance Abuse, Heart Conditions, Chronic Health in Aging Adults, and Overweight/Obesity.

The implementation strategy around Abuse Substance includes clinical initiatives and community education around opioid abuse. DePaul will address Heart Conditions and Chronic Health in Aging Adults through partnering with medical providers and community groups to increase awareness. In addition. educational monthly

programming on each of the top ten health concerns identified in the CHNA process will be provided through Bon Secours SeniorHealth. DePaul will also address obesity and diabetes through community education. School partnerships will continue to provide nutritional and physical health education.

DePaul will also support mental health efforts through support groups, community education, and referral to local community service boards. Active participation in coalitions addressing homelessness will continue and medical service for the uninsured population will continue through the Bon Secours Care-A-Van and Life Coach programs. Active participation in coalitions addressing behavioral/ mental health, especially in the area of opioid abuse and chronic conditions, will continue.

Although DePaul Medical Center recognizes the importance of all of the top ten health concerns identified by the community stakeholders, and key resources are limited within the organization to prioritize all of the needs. There are other providers and organizations addressing these needs with specialized programs and services. DePaul is prepared to collaborate/assist with these efforts beyond the current set of services we provide.

# Progress on 2016 – 2019 CHNA Identified Priorities



After reviewing the results of the DePaul Medical Center 2016 – 2019 Community Health Needs Assessment and assessing the hospital's resources to address the needs identified, senior leadership selected Mental Health. Obesity and Homelessness. In addition, Cancer was added based on secondary data indicating the high incidence of Cancer then the area. Human Trafficking is one of the Bon Secours advocacy resolutions and the high incidence of both labor and sex trafficking in the Norfolk/Virginia Beach area.

#### **Mental Health**

- Over the past three years, over 1,500 emergency room patients received telepsych services in the emergency room. The wait time for those emergency room patients accessing behavioral/mental health specialists decreased almost from 110 minutes to less than 60 minutes.
- Life Coaches in the emergency room referred 334 patients to mental health services or the Norfolk Community Services Board. Life Coaches also referred 45 patients in FY19 for psychiatric bed placement, 4 patients for crisis stabilization. Care-A-Van staff referred 84 patients to the Norfolk Community Services Board.
- Forty-nine (49) people participated in Family Focus programming designed to provide parent education on raising healthy families.

## Obesity

- The Passport to Health (PTH) • initiative launched in FY17 in the East Ocean View community of Norfolk with 71 participants (40 families). The six-month program provides families with education around healthy food and exercise in a relaxed, friendly environment. Screenings are done at the beginning of the program. By the end of the first session, ten members competed two 5K marathons. Since the first PTH session, 44 people sessions. attended the 15 participated in the PTH 5K Walk/Run. The total class reduction in BMI is 31.92, nine participants showed a decrease in blood pressure, eight participants showed a decrease in cholesterol (one decreased from 230 to 100), 5 participants showed a decrease in glucose and A1C levels.
- Nutritional counseling was provided to stroke survivors and their families by the InMotion team.
- Twenty-three (23) employer and community health events were held with 677 in attendance.
- Enrollees in the DePaul Medical Weight Loss program saw an average BMI reduction of 5.01.
- The Heart Health Academy, a threehour educational program geared to middle-school children, is taught by Dr. Lancey, a Bon Secours cardiologist. The session has been attended by 1,303 students, with an



average pre- and post-knowledge test score increase of 17.7%.

## Homelessness

- Care-A-Van staff saw 1,934 homeless people at Union Mission and several churches in Norfolk. Lab services in the amount of \$155,439 were provided to Care-A-Van patients.
- Life Coaches saw 5,894 uninsured or underinsured emergency room patients. They referred 2,017 patients to primary care physicians and 290 to specialists for follow-up. Seventy (70) patients were referred for dental care. Housing resources were provided to 277 patients.
- Partnership with the Southeastern Virginia Homeless Coalition, a regional effort to connect the homeless population in Hampton Roads with resources.
- Collaboration with Hampton Roads Housing Consortium to investigate and develop plans to address issues affecting the homeless population, including continuum of care and housing opportunities for homeless veterans. Serve as a Board member.
- Partnerships with Commonwealth Catholic Charities Regional Advisory Committee to advocate for housing support throughout the region.
- Community Health and Care-A-Van participation in annual Norfolk Homeless Connect Project providing approximately 500 homeless people

in Norfolk each year with health screenings, haircuts, clothing, a healthy meal, and resource information.

## Cancer

- Nurse Navigators at DePaul Medical Center assisted 2,298 patients diagnosed with breast, lung, and colorectal cancer from diagnosis to end of treatment.
- Care-A-Van staff screened 287 • patients with for 23 referred colonoscopy. FIT screenings were provided by the Care-A-Van for 81 patients, with 41 patients returning for results, 4 patients had positive results, and 4 colonoscopies were performed. Colorectal cancer screenings were increased by 7%.
- Free SPOTme® skin cancer screenings were done in partnership with Eastern Virginia Medical School with 106 participants screened. Nearly two-thirds of the participants were identified as needing follow-up, 41 were referred to dermatologists, and 24 biopsies were recommended.
- Sixty-eight (68) patients received skin cancer screenings at a second site, with 51 needing no follow-up, 9 were recommended to see a dermatologist for close monitoring, and 8 were recommended for biopsies.

## Human Trafficking

- Bon Secours
  - Annual mandatory electronic educational component developed for all Bon Secours employees.
  - Specialized training for frontline staff in recognizing and treating potential human trafficking victims.
  - Human Trafficking educational presentation provided to multi-cultural audience in East Ocean View (7 cultures represented) in partnership with Norfolk Public Schools and Norfolk Parks & Recreation.
  - Advocacy at Virginia General Assembly in support of legislation to require posting of Human Trafficking information at all hospitals other emergency and rooms Legislation community locations. passed in 2018, posters installed in emergency room bathrooms and admission area, as well as on the Care-A-Vans.
  - Partnership with Virginia Beach Justice Initiative to provide medical care and safe housing for human trafficking victims. Rescued trafficking victims in Hampton Roads are taken to Bon Secours Maryview Health Center for treatment.
  - Active participation in the Hampton Roads Coalition Against Human Trafficking (HRCAT) meetings and summits.

# Services and Resources Available to Meet Identified Needs

Although DePaul Medical Center recognizes the importance of all the needs identified by the community, resources are limited within the organization to prioritize all of these needs. There are other providers and organizations addressing these needs with specialized programs and services, many of whom serve on the regional Community Health Needs Assessment Coalition. DePaul Medical Center is prepared to collaborate or assist with these efforts beyond the current set of services we provide.

The list below provides names of some resources in the area that can help meet the identified needs of the community:

## Alcohol/Substance Abuse

Chesapeake Regional Medical Center ACCESS Partnership Children's Hospital of The King's Daughters Hampton Roads Community Health Center(s) Lake Taylor Hospital Norfolk Department of Public Health Sentara Healthcare Veterans Affairs Medical Center

### **Heart Conditions/Diabetes**

Chesapeake Regional Medical Center ACCESS Partnership



Hampton Roads Community Health Center(s) Lake Taylor Hospital Sentara Healthcare Veterans Affairs Medical Center

## **Chronic Health in Aging Adults**

Chesapeake Regional Medical Center ACCESS Partnership Geriatrics Life Care Hampton Roads Community Health Center(s) Jewish Family Services Sentara Healthcare Veterans Affairs Medical Center

#### **Overweight/Obesity**

Chesapeake Regional Medical Center ACCESS Partnership Children's Hospital of The King's Daughters Hampton Roads Community Health Center(s) Jewish Family Services Norfolk Department of Public Health Sentara Healthcare Veterans Affairs Medical Center

#### **Behavioral/Mental Health**

Chesapeake Regional Medical Center ACCESS Partnership Catholic Charities of Eastern Virginia Children's Hospital of The King's Daughters Hampton Roads Community Health Center(s) Jewish Family Services Response – Sexual Abuse Support Services Sentara Healthcare The Barry Robinson Center Veterans Affairs Medical Center

For a list of additional resources available to meet identified needs of the community, please review the Virginia Department of Health's Community Services Resource Guide at https: www.vdh.virginia.gov/Resources.

No written comments were received on the previously completed CHNA.

The hospital completed its prior CHNA for tax year ending August 31, 2019, and its implementation strategy will be approved by the Board and in place by January 15, 2019. In order to align all hospital year-ends within the Bon Secours Mercy Health, Inc. system, a short period CHNA for tax year September 1, 2019 to December 31, 2019 is being prepared. The identified significant and prioritized health needs remain consistent from the prior CHNA. The hospital has not taken any actions towards the CHNA completed as of August 31, 2019 as its implementation strategy is still in development and not yet approved by the Board. Therefore, the hospital has included the actions taken in the previously filed CHNA for tax year ending August 31, 2016.



The Bon Secours DePaul Medical Center 2020 – 2022 Community Health Needs Assessment was approved by the Bon Secours Hampton Roads Board of Directors on December 3, 2019.

For further information or to obtain a hard copy of this Community Health Needs Assessment (CHNA), please contact:

Bon Secours Hampton Roads Community Health at (757) 217-0330 or <u>http://bshr.com/about-us-community-</u> <u>health-needs-assessment.html</u>



# **APPENDIX**



### **APPENDIX I**

#### **Community Health Needs Assessment Survey – Key Stakeholders**

The list on the following pages includes the organizations that were invited to complete the Bon Secours DePaul Health Needs Assessment Survey between October 23 and December 12, 2019. Representatives from some of the organizations also provided input during facilitated community discussions (Community Dialogues).

Organization	Organization Focus	Nature and extent of input	Populations whose interest were represented
16th and Arctic Community Association	Civic League	Survey invitation to identify top health concerns and services that need strengthening	Low-income, racial minorities, ethnic minorities, people with disabilities, children, adults, seniors
AARP	Seniors	Survey invitation to identify top health concerns and services that need strengthening	Seniors, low-income, racial minorities, ethnic minorities, people with disabilities
Access Partnership	Education	Survey invitation to identify top health concerns and services that need strengthening	Low-income, racial minorities, ethnic minorities, people with disabilities
Advanced Aeromedical	Business	Survey invitation to identify top health concerns and services that need strengthening	Community at large
Advanced Technology Institute	Education	Survey invitation to identify top health concerns and services that need strengthening	Low-income, racial minorities, ethnic minorities, people with disabilities, teens, adults, seniors
Aldersgate United Methodist Church	Faith-based Organization	Survey invitation to identify top health concerns and services that need strengthening	Low-income, racial minorities, ethnic minorities, people with disabilities, children, adults, seniors
Altmeyer Funeral Home	Business	Survey invitation to identify top health concerns and services that need strengthening	Community at large
Alzheimer's Association (Southeastern VA Chap.)	Chronic Illness Support	Survey invitation to identify top health concerns and services that need strengthening	Low-income, racial minorities, ethnic minorities, people with disabilities, adults, seniors
American Cancer Society	Chronic Illness Support	Survey invitation to identify top health concerns and services that need strengthening	Low-income, racial minorities, ethnic minorities, people with disabilities, children, adults, seniors
American Diabetes Association	Chronic Illness Support	Survey invitation to identify top health concerns and services that need strengthening	Low-income, racial minorities, ethnic minorities, people with disabilities, children, adults, seniors



Organization	Organization Focus	Nature and extent of input	Populations whose interest were represented
American Heart Association	Chronic Illness Support	Survey invitation to identify top health concerns and services that need strengthening	Low-income, racial minorities, ethnic minorities, people with disabilities, children, adults, seniors
American Red Cross	Disaster Relief	Survey invitation to identify top health concerns and services that need strengthening	Low-income, racial minorities, ethnic minorities, people with disabilities, children, adults, seniors
Anesthesia Specialists	Medical	Survey invitation to identify top health concerns and services that need strengthening	Low-income, racial minorities, ethnic minorities, people with disabilities, children, adults, seniors
Aragona Village Civic League	Civic League	Survey invitation to identify top health concerns and services that need strengthening	Low-income, racial minorities, ethnic minorities, people with disabilities, children, adults, seniors
Arrowhead Elementary School	Education	Survey invitation to identify top health concerns and services that need strengthening	Low-income, racial minorities, ethnic minorities, people with disabilities, children
Asian Business Association of Hampton Roads	Community	Survey invitation to identify top health concerns and services that need strengthening	Ethnic community
Atlantic Shores Baptist Church	Faith-based Organization	Survey invitation to identify top health concerns and services that need strengthening	Low-income, racial minorities, ethnic minorities, people with disabilities, children, adults, seniors
Atlantic Orthopaedic Specialists	Medical	Survey invitation to identify top health concerns and services that need strengthening	Low-income, racial minorities, ethnic minorities, people with disabilities, children, adults, seniors
Atlantic Shores Christian Schools	Education	Survey invitation to identify top health concerns and services that need strengthening	Racial minorities, ethnic minorities, people with disabilities, children
Back Bay/Pungo Civic League	Civic League	Survey invitation to identify top health concerns and services that need strengthening	Low-income, racial minorities, ethnic minorities, people with disabilities, children, adults, seniors
Sentara Bariatric Surgery	Medical	Survey invitation to identify top health concerns and services that need strengthening	Low-income, racial minorities, ethnic minorities, adults, seniors



Organization	Organization Focus	Nature and extent of input	Populations whose interest were represented
Barry Robinson Center	Mental Health	Survey invitation to identify top health concerns and services that need strengthening	Low-income, racial minorities, ethnic minorities, people with disabilities, children
Bayside Health & Rehabilitation Center	Medical	Survey invitation to identify top health concerns and services that need strengthening	Low-income, racial minorities, ethnic minorities, people with disabilities, children, adults, seniors
Bayside High School	Education	Survey invitation to identify top health concerns and services that need strengthening	Low-income, racial minorities, ethnic minorities, people with disabilities, teens
Bayside Library	Community	Survey invitation to identify top health concerns and services that need strengthening	Low-income, racial minorities, ethnic minorities, people with disabilities, children, adults, seniors
Bayside Middle School	Education	Survey invitation to identify top health concerns and services that need strengthening	Low-income, racial minorities, ethnic minorities, people with disabilities, children, adults, seniors
Bayview Elementary School- Norfolk, VA	Education	Survey invitation to identify top health concerns and services that need strengthening	Low-income, racial minorities, ethnic minorities, people with disabilities, children
Bayview Physician Services	Medical	Survey invitation to identify top health concerns and services that need strengthening	Low-income, racial minorities, ethnic minorities, people with disabilities, children, adults, seniors
BB&T	Financial	Survey invitation to identify top health concerns and services that need strengthening	Low-income, racial minorities, ethnic minorities, people with disabilities, adults, seniors
Beach Health Clinic	Medical	Survey invitation to identify top health concerns and services that need strengthening	Low-income, racial minorities, ethnic minorities, people with disabilities, children, adults, seniors
Beyond Boobs	Chronic Illness Support	Survey invitation to identify top health concerns and services that need strengthening	Low-income, racial minorities, ethnic minorities, people with disabilities, adults, seniors
Big Brothers and Big Sisters, Southside Virginia	Community	Survey invitation to identify top health concerns and services that need strengthening	Low-income, racial minorities, ethnic minorities, people with disabilities, children



Organization	Organization Focus	Nature and extent of input	Populations whose interest were represented
Birdsong Peanuts	Business	Survey invitation to identify top health concerns and services that need strengthening	Community at large
Bon Secours DePaul Medical Center	Medical	Survey invitation to identify top health concerns and services that need strengthening	Low-income, racial minorities, ethnic minorities, people with disabilities, adults, seniors
Bon Secours Hampton Roads Board of Directors	Medical	Survey invitation to identify top health concerns and services that need strengthening	Low-income, racial minorities, ethnic minorities, people with disabilities, adults, seniors
Boone Branch Health Clinic (Military)	Medical	Survey invitation to identify top health concerns and services that need strengthening	Racial minorities, ethnic minorities, people with disabilities, military, children, adults, seniors
Brain Injury Association of VA	Medical	Survey invitation to identify top health concerns and services that need strengthening	Low-income, racial minorities, ethnic minorities, people with disabilities, children, adults, seniors
Broad Creek Civic League	Civic League	Survey invitation to identify top health concerns and services that need strengthening	Low-income, racial minorities, ethnic minorities, people with disabilities, children, adults, seniors
Buy Fresh, Buy Local	Business	Survey invitation to identify top health concerns and services that need strengthening	Community at large
C&F Bank	Financial	Survey invitation to identify top health concerns and services that need strengthening	Community at large
Catholic Charities of Eastern VA	Religious non-profit	Survey invitation to identify top health concerns and services that need strengthening	Low-income, racial minorities, ethnic minorities, people with disabilities, children, adults, seniors
Celebrate Healthcare	Medicare Education	Survey invitation to identify top health concerns and services that need strengthening	Low-income, racial minorities, ethnic minorities, people with disabilities, children, adults, seniors
Checkered Flag (Car Dealership)	Business	Survey invitation to identify top health concerns and services that need strengthening	Community at large



Organization	Organization Focus	Nature and extent of input	Populations whose interest were represented
Child Care Aware	Information	Survey invitation to identify top health concerns and services that need strengthening	Low-income, racial minorities, ethnic minorities, people with disabilities, children
Children's Hospital of the King's Daughters	Medical	Survey invitation to identify top health concerns and services that need strengthening; regional CHNA collaboration team	Low-income, racial minorities, ethnic minorities, people with disabilities, children
Children's Specialty Group PLLC	Medical	Survey invitation to identify top health concerns and services that need strengthening	Low-income, racial minorities, ethnic minorities, people with disabilities, children
Chinese Community Association of Hampton Roads	Community	Survey invitation to identify top health concerns and services that need strengthening	Ethnic community
CHIP of South Hampton Roads	Education	Survey invitation to identify top health concerns and services that need strengthening	Low-income, racial minorities, ethnic minorities, people with disabilities, children
Church of St. Gregory	Faith-based Organization	Survey invitation to identify top health concerns and services that need strengthening	Low-income, racial minorities, ethnic minorities, people with disabilities, children, adults, seniors
CINCH (Consortium for Infant and Child Health)	Coalition	Survey invitation to identify top health concerns and services that need strengthening; regional CHNA collaboration team	Low-income, racial minorities, ethnic minorities, people with disabilities, children
Citizens National Bank	Financial	Survey invitation to identify top health concerns and services that need strengthening	Community at large
City of Norfolk	Government	Survey invitation to identify top health concerns and services that need strengthening	Low-income, racial minorities, ethnic minorities, people with disabilities, children, adults, seniors
City of Virginia Beach	Government	Survey invitation to identify top health concerns and services that need strengthening	Low-income, racial minorities, ethnic minorities, people with disabilities, children, adults, seniors



Organization	Organization Focus	Nature and extent of input	Populations whose interest were represented
Colon & Rectal Surgery	Medical	Survey invitation to identify top health concerns and services that need strengthening	Low-income, racial minorities, ethnic minorities, people with disabilities, adults, seniors
Comfort Keepers	Assisted Living	Survey invitation to identify top health concerns and services that need strengthening	Racial minorities, ethnic minorities, people with disabilities, seniors
Commonwealth Assisted Living	Assisted Living	Survey invitation to identify top health concerns and services that need strengthening	Racial minorities, ethnic minorities, people with disabilities, seniors
Community Presbyterian Church	Faith-based Organization	Survey invitation to identify top health concerns and services that need strengthening	Low-income, racial minorities, ethnic minorities, people with disabilities, children, adults, seniors
Consultants in Pain Management	Medical	Survey invitation to identify top health concerns and services that need strengthening	Low-income, racial minorities, ethnic minorities, people with disabilities, children, adults, seniors
Creeds Elementary School	Education	Survey invitation to identify top health concerns and services that need strengthening	Low-income, racial minorities, ethnic minorities, people with disabilities, children, adults, seniors
Crisis Pregnancy Center	Counseling	Survey invitation to identify top health concerns and services that need strengthening	Low-income, racial minorities, ethnic minorities, people with disabilities, children, adults
Dale Carnegie	Education	Survey invitation to identify top health concerns and services that need strengthening	Community at large
Daughters Connection of Hampton Roads Inc.	Chronic Illness Support	Survey invitation to identify top health concerns and services that need strengthening	Low-income, racial minorities, ethnic minorities, people with disabilities, adults, seniors
Digestive & Liver Disease Specialists	Medical	Survey invitation to identify top health concerns and services that need strengthening	Low-income, racial minorities, ethnic minorities, people with disabilities, adults, seniors
Dixon Hughes Goodman	Financial	Survey invitation to identify top health concerns and services that need strengthening	Community at large



Organization	Organization Focus	Nature and extent of input	Populations whose interest were represented
Dominion Physical Therapy	Medical	Survey invitation to identify top health concerns and services that need strengthening	Low-income, racial minorities, ethnic minorities, people with disabilities, children, adults, seniors
Ear Nose & Throat Ltd	Medical	Survey invitation to identify top health concerns and services that need strengthening	Low-income, racial minorities, ethnic minorities, people with disabilities, children, adults, seniors
East Ocean View Civic League	Civic League	Survey invitation to identify top health concerns and services that need strengthening; community dialogue participant; community dialogue participant	Low-income, racial minorities, ethnic minorities, people with disabilities, children, adults, seniors
Eastern Virginia Medical School	Education	Survey invitation to identify top health concerns and services that need strengthening	Low-income, racial minorities, ethnic minorities, people with disabilities, children, adults, seniors
Ebenezer Baptist Church	Faith-based Organization	Survey invitation to identify top health concerns and services that need strengthening	Low-income, racial minorities, ethnic minorities, people with disabilities, children, adults, seniors
ECK Supply Co.	Business	Survey invitation to identify top health concerns and services that need strengthening	Community at large
ECPI University	Education	Survey invitation to identify top health concerns and services that need strengthening	Low-income, racial minorities, ethnic minorities, people with disabilities, children, adults, seniors
EFMP The Planning Council	Education	Survey invitation to identify top health concerns and services that need strengthening	Low-income, racial minorities, ethnic minorities, people with disabilities, children
Elite Women's Care	Medical	Survey invitation to identify top health concerns and services that need strengthening	Racial minorities, ethnic minorities, people with disabilities, adults, seniors
Emergency Physicians of Tidewater	Medical	Survey invitation to identify top health concerns and services that need strengthening	Low-income, racial minorities, ethnic minorities, people with disabilities, children, adults, seniors



Organization	Organization Focus	Nature and extent of input	Populations whose interest were represented
Emmanuel Episcopal Church	Faith-based Organization	Survey invitation to identify top health concerns and services that need strengthening	Low-income, racial minorities, ethnic minorities, people with disabilities, children, adults, seniors
Emmanuel Lutheran Church	Faith-based Organization	Survey invitation to identify top health concerns and services that need strengthening	Low-income, racial minorities, ethnic minorities, people with disabilities, children, adults, seniors
Every Woman's Life	Chronic Illness Support	Survey invitation to identify top health concerns and services that need strengthening	Low-income, racial minorities, ethnic minorities, people with disabilities, adults, seniors
F.R.E.E. Foundation for Rehab	Medical Equipment	Survey invitation to identify top health concerns and services that need strengthening	Low-income, racial minorities, ethnic minorities, people with disabilities, children, adults, seniors
Faith Deliverance Christian Center	Faith-based Organization	Survey invitation to identify top health concerns and services that need strengthening	Low-income, racial minorities, ethnic minorities, people with disabilities, children, adults, seniors
First Baptist Church of Norfolk	Faith-based Organization	Survey invitation to identify top health concerns and services that need strengthening	Low-income, racial minorities, ethnic minorities, people with disabilities, children, adults, seniors
Fleet & Family Support Center-Virginia Beach	Military	Survey invitation to identify top health concerns and services that need strengthening	Racial minorities, ethnic minorities, people with disabilities, children, adults, seniors
Food Bank of Virginia	Food Insecurity	Survey invitation to identify top health concerns and services that need strengthening; regional CHNA collaboration	Low-income, racial minorities, ethnic minorities, people with disabilities, children, adults, seniors
Fresenius Medical Care	Medical	Survey invitation to identify top health concerns and services that need strengthening	Low-income, racial minorities, ethnic minorities, people with disabilities, children, adults, seniors
Geriatrics Life Care	Medical	Survey invitation to identify top health concerns and services that need strengthening	Low-income, racial minorities, ethnic minorities, people with disabilities, seniors
Gethsemane Community Fellowship Church	Faith-based Organization	Survey invitation to identify top health concerns and services that need strengthening	Low-income, racial minorities, ethnic minorities, people with disabilities, children, adults, seniors



Organization	Organization Focus	Nature and extent of input	Populations whose interest were represented
Ghent Area Ministry	Faith-based Organization	Survey invitation to identify top health concerns and services that need strengthening	Low-income, racial minorities, ethnic minorities, people with disabilities, children, adults, seniors
Ghent Family Medicine	Medical	Survey invitation to identify top health concerns and services that need strengthening	Low-income, racial minorities, ethnic minorities, people with disabilities, children, adults, seniors
Glennan Center for Geriatrics	Medical	Survey invitation to identify top health concerns and services that need strengthening	Low-income, racial minorities, ethnic minorities, people with disabilities, seniors
Grace Bible Church, VA	Faith-based Organization	Survey invitation to identify top health concerns and services that need strengthening	Low-income, racial minorities, ethnic minorities, people with disabilities, children, adults, seniors
Grace Episcopal Church	Faith-based Organization	Survey invitation to identify top health concerns and services that need strengthening	Low-income, racial minorities, ethnic minorities, people with disabilities, children, adults, seniors
Green Run Homeowners Association	Civic League	Survey invitation to identify top health concerns and services that need strengthening; community dialogue participant	Low-income, racial minorities, ethnic minorities, people with disabilities, children, adults, seniors
H.O.P.E Foundation	Special Needs	Survey invitation to identify top health concerns and services that need strengthening	Low-income, racial minorities, ethnic minorities, people with disabilities, children, adults, seniors
Hampton Roads Chamber of Commerce	Business	Survey invitation to identify top health concerns and services that need strengthening	Community at large
Hampton Roads Community Foundation	Foundation	Survey invitation to identify top health concerns and services that need strengthening	Low-income, racial minorities, ethnic minorities, people with disabilities, children, adults, seniors
Hampton Roads Magazine	Business	Survey invitation to identify top health concerns and services that need strengthening	Community at large
Hampton Roads Sports Commission	Business	Survey invitation to identify top health concerns and services that need strengthening	Community at large



Organization	Organization Focus	Nature and extent of input	Populations whose interest were represented
Harbor's Edge	Assisted Living	Survey invitation to identify top health concerns and services that need strengthening	Racial minorities, ethnic minorities, people with disabilities, adults, seniors
HER Shelter	Crisis Support	Survey invitation to identify top health concerns and services that need strengthening	Low-income, racial minorities, ethnic minorities, people with disabilities, girls, women
Holy Spirit Church	Faith-based Organization	Survey invitation to identify top health concerns and services that need strengthening	Low-income, racial minorities, ethnic minorities, people with disabilities, children, adults, seniors
Hope Haven Adult Home	Assisted Living	Survey invitation to identify top health concerns and services that need strengthening	Low-income, racial minorities, ethnic minorities, people with disabilities, adults, seniors
Hope House Foundation	Special Needs	Survey invitation to identify top health concerns and services that need strengthening	Low-income, racial minorities, ethnic minorities, people with disabilities, children, adults, seniors
Housing Partnerships	Coalition	Survey invitation to identify top health concerns and services that need strengthening	Low-income, racial minorities, ethnic minorities, people with disabilities, adults, seniors
Indian Lakes Foundation	Civic League	Survey invitation to identify top health concerns and services that need strengthening	Low-income, racial minorities, ethnic minorities, people with disabilities, children, adults, seniors
Ingleside Civic League	Civic League	Survey invitation to identify top health concerns and services that need strengthening	Low-income, racial minorities, ethnic minorities, people with disabilities, children, adults, seniors
International Black Women's Congress	Support Network	Survey invitation to identify top health concerns and services that need strengthening	Racial minorities
ITT Tech	Education	Survey invitation to identify top health concerns and services that need strengthening	Low-income, racial minorities, ethnic minorities, people with disabilities, adults, seniors
JenCare Senior Medical Center	Seniors	Survey invitation to identify top health concerns and services that need strengthening	Low-income, racial minorities, ethnic minorities, people with disabilities, seniors



Organization	Organization Focus	Nature and extent of input	Populations whose interest were represented
Jewish Community Center	Business	Survey invitation to identify top health concerns and services that need strengthening	Community at large
Jordan-Young Institute	Medical	Survey invitation to identify top health concerns and services that need strengthening	Low-income, racial minorities, ethnic minorities, people with disabilities, children, adults, seniors
Judeo Christian Outreach Center	Crisis Support	Survey invitation to identify top health concerns and services that need strengthening	Low-income, racial minorities, ethnic minorities, people with disabilities, children, adults, seniors
Kaufman & Canoles	Business	Survey invitation to identify top health concerns and services that need strengthening	Community at large
Kempsville Center for Behavioral Health	Mental Health	Survey invitation to identify top health concerns and services that need strengthening	Low-income, racial minorities, ethnic minorities, people with disabilities, children, adults, seniors
Kindred Transitional Care & Rehab	Medical	Survey invitation to identify top health concerns and services that need strengthening	Low-income, racial minorities, ethnic minorities, people with disabilities, adults, seniors
Lake Taylor Hospital	Medical	Survey invitation to identify top health concerns and services that need strengthening	Low-income, racial minorities, ethnic minorities, people with disabilities, adults, seniors
Landmark Media Enterprises	Business	Survey invitation to identify top health concerns and services that need strengthening	Community at large
Landstown High School	Education	Survey invitation to identify top health concerns and services that need strengthening	Low-income, racial minorities, ethnic minorities, people with disabilities, teens
LifeNet	Medical	Survey invitation to identify top health concerns and services that need strengthening	Low-income, racial minorities, ethnic minorities, people with disabilities, children, adults, seniors
Lions Medical Eye Bank and Research Center of Eastern Virginia	Medical Support	Survey invitation to identify top health concerns and services that need strengthening	Low-income, racial minorities, ethnic minorities, people with disabilities, children, adults, seniors



Organization	Organization Focus	Nature and extent of input	Populations whose interest were represented
Loving Steps	Medical	Survey invitation to identify top health concerns and services that need strengthening	Low-income, racial minorities, ethnic minorities, people with disabilities, women
March of Dimes	Medical Support	Survey invitation to identify top health concerns and services that need strengthening	Low-income, racial minorities, ethnic minorities, people with disabilities, women
Max Media of Hampton Roads	Business	Survey invitation to identify top health concerns and services that need strengthening	Community at large
Mediation Center of Hampton Roads	Business	Survey invitation to identify top health concerns and services that need strengthening	Community at large
Medical Center Radiologists Inc	Medical	Survey invitation to identify top health concerns and services that need strengthening	Low-income, racial minorities, ethnic minorities, people with disabilities, children, adults, seniors
Medical Facilities of America	Medical	Survey invitation to identify top health concerns and services that need strengthening	Low-income, racial minorities, ethnic minorities, people with disabilities, children, adults, seniors
Medical Transport	Medical	Survey invitation to identify top health concerns and services that need strengthening	Low-income, racial minorities, ethnic minorities, people with disabilities, children, adults, seniors
Mid Atlantic Maritime Academy	Education	Survey invitation to identify top health concerns and services that need strengthening	Low-income, racial minorities, ethnic minorities, people with disabilities, adults
Minus 9 to 5	Coalition	Survey invitation to identify top health concerns and services that need strengthening	Low-income, racial minorities, ethnic minorities, children
Mt. Carmel Missionary Baptist Church	Faith-based Organization	Survey invitation to identify top health concerns and services that need strengthening	Low-income, racial minorities, ethnic minorities, people with disabilities, children, adults, seniors
National Alliance on Mental Illness	Mental Health	Survey invitation to identify top health concerns and services that need strengthening	Low-income, racial minorities, ethnic minorities, people with disabilities, children, adults, seniors



Organization	Organization Focus	Nature and extent of input	Populations whose interest were represented
National Counseling Group	Mental Health	Survey invitation to identify top health concerns and services that need strengthening	Low-income, racial minorities, ethnic minorities, people with disabilities, children, adults, seniors
Neighborhood Youth Soccer League	Community	Survey invitation to identify top health concerns and services that need strengthening	Low-income, racial minorities, ethnic minorities, people with disabilities, children
Nelson Ballard Cemetery	Business	Survey invitation to identify top health concerns and services that need strengthening	Community at large
Nephrology Associates of Tidewater	Medical	Survey invitation to identify top health concerns and services that need strengthening	Low-income, racial minorities, ethnic minorities, people with disabilities, children, adults, seniors
Neurosurgical Associates	Medical	Survey invitation to identify top health concerns and services that need strengthening	Low-income, racial minorities, ethnic minorities, people with disabilities, children, adults, seniors
New Life Christian Center	Faith-based Organization	Survey invitation to identify top health concerns and services that need strengthening	Low-income, racial minorities, ethnic minorities, people with disabilities, children, adults, seniors
New Life Providence Church - Norfolk	Faith-based Organization	Survey invitation to identify top health concerns and services that need strengthening	Low-income, racial minorities, ethnic minorities, people with disabilities, children, adults, seniors
City of Norfolk Adult Protective Services	Government	Survey invitation to identify top health concerns and services that need strengthening	Low-income, racial minorities, ethnic minorities, people with disabilities, adults, seniors
City of Norfolk Community Services Board	Mental Health	Survey invitation to identify top health concerns and services that need strengthening	Low-income, racial minorities, ethnic minorities, people with disabilities, children, adults, seniors
City of Norfolk Department of Human Services	Government	Survey invitation to identify top health concerns and services that need strengthening	Low-income, racial minorities, ethnic minorities, people with disabilities, children, adults, seniors
Norfolk Plastic Surgery PC	Medical	Survey invitation to identify top health concerns and services that need strengthening	Low-income, racial minorities, ethnic minorities, people with disabilities, children, adults, seniors



Organization	Organization Focus	Nature and extent of input	Populations whose interest were represented
Norfolk Public Schools	Education	Survey invitation to identify top health concerns and services that need strengthening	Low-income, racial minorities, ethnic minorities, people with disabilities, children
Norfolk Redevelopment & Housing Authority	Housing	Survey invitation to identify top health concerns and services that need strengthening	Low-income, racial minorities, ethnic minorities, people with disabilities, children, adults, seniors
Norfolk State University	Education	Survey invitation to identify top health concerns and services that need strengthening	Low-income, racial minorities, ethnic minorities, people with disabilities, adults, seniors
Norfolk State University - Virginia Beach Higher Education Center	Education	Survey invitation to identify top health concerns and services that need strengthening	Low-income, racial minorities, ethnic minorities, people with disabilities, adults, seniors
Ocean Park Civic League	Civic League	Survey invitation to identify top health concerns and services that need strengthening	Low-income, racial minorities, ethnic minorities, people with disabilities, children, adults, seniors
Odyssey Hospice	Medical Support	Survey invitation to identify top health concerns and services that need strengthening	Low-income, racial minorities, ethnic minorities, people with disabilities, children, adults, seniors
Old Dominion University	Education	Survey invitation to identify top health concerns and services that need strengthening	Low-income, racial minorities, ethnic minorities, people with disabilities, adults, seniors
Old Dominion University - Virginia Beach Higher Education Center	Education	Survey invitation to identify top health concerns and services that need strengthening	Low-income, racial minorities, ethnic minorities, people with disabilities, adults, seniors
Open Door Church	Faith-based Organization	Survey invitation to identify top health concerns and services that need strengthening	Low-income, racial minorities, ethnic minorities, people with disabilities, children, adults, seniors
Optima	Business	Survey invitation to identify top health concerns and services that need strengthening	Community at large
Park Place Health Clinic	Medical	Survey invitation to identify top health concerns and services that need strengthening	Low-income, racial minorities, ethnic minorities, people with disabilities, children, adults, seniors



Organization	Organization Focus	Nature and extent of input	Populations whose interest were represented
Pathology Sciences Medical Group	Medical	Survey invitation to identify top health concerns and services that need strengthening	Low-income, racial minorities, ethnic minorities, people with disabilities, children, adults, seniors
Patient First	Medical	Survey invitation to identify top health concerns and services that need strengthening	Low-income, racial minorities, ethnic minorities, people with disabilities, children, adults, seniors
Pembroke Mall	Business	Survey invitation to identify top health concerns and services that need strengthening	Community at large
Pembroke Meadows & Shores Civic League	Civic League	Survey invitation to identify top health concerns and services that need strengthening	Low-income, racial minorities, ethnic minorities, people with disabilities, children, adults, seniors
People in Need Ministry	Faith-based Organization	Survey invitation to identify top health concerns and services that need strengthening	Low-income, racial minorities, ethnic minorities, people with disabilities, children, adults, seniors
Phillipine Cultural Center of VA	Community	Survey invitation to identify top health concerns and services that need strengthening	Ethnic community
Point O'View Civic League	Civic League	Survey invitation to identify top health concerns and services that need strengthening	Low-income, racial minorities, ethnic minorities, people with disabilities, children, adults, seniors
Positive Family Connections	Business	Survey invitation to identify top health concerns and services that need strengthening	Community at large
Pride in Parenting	Education	Survey invitation to identify top health concerns and services that need strengthening	Low-income, racial minorities, ethnic minorities, people with disabilities, children, adults, seniors
PrimePlus Adult Day Center	Seniors	Survey invitation to identify top health concerns and services that need strengthening; community dialogue participant	Low-income, racial minorities, ethnic minorities, people with disabilities, adults, seniors
Prince of Peace Catholic Church	Faith-based Organization	Survey invitation to identify top health concerns and services that need strengthening	Low-income, racial minorities, ethnic minorities, people with disabilities, children, adults, seniors



Organization	Organization Focus	Nature and extent of input	Populations whose interest were represented
Project Link - DHS VB	Coalition	Survey invitation to identify top health concerns and services that need strengthening	Low-income, racial minorities, ethnic minorities, people with disabilities, children, women
Pungo Realty	Business	Survey invitation to identify top health concerns and services that need strengthening	Community at large
R.G. Electric	Business	Survey invitation to identify top health concerns and services that need strengthening	Community at large
Regent University	Education	Survey invitation to identify top health concerns and services that need strengthening	Low-income, racial minorities, ethnic minorities, people with disabilities, adults, seniors
RIDES	Transportation	Survey invitation to identify top health concerns and services that need strengthening	Low-income, racial minorities, ethnic minorities, people with disabilities, children, adults, seniors
Roche Diagnostics Corp.	Business	Survey invitation to identify top health concerns and services that need strengthening	Community at large
Rotary Club of Hampton Roads	Coalition	Survey invitation to identify top health concerns and services that need strengthening	Low-income, racial minorities, ethnic minorities, people with disabilities, adults
Salvation Army	Faith-based Organization	Survey invitation to identify top health concerns and services that need strengthening	Low-income, racial minorities, ethnic minorities, people with disabilities, children, adults, seniors
Samaritan House Virginia	Crisis Support	Survey invitation to identify top health concerns and services that need strengthening	Low-income, racial minorities, ethnic minorities, people with disabilities, women, children
Scarborough Square Civic League	Civic League	Survey invitation to identify top health concerns and services that need strengthening	Low-income, racial minorities, ethnic minorities, people with disabilities, children, adults, seniors
Second Act Communities	Community	Survey invitation to identify top health concerns and services that need strengthening	Low-income, racial minorities, ethnic minorities, people with disabilities, children, adults, seniors



Organization	Organization Focus	Nature and extent of input	Populations whose interest were represented
Senior Services of Southeastern Virginia	Seniors	Survey invitation to identify top health concerns and services that need strengthening	Low-income, racial minorities, ethnic minorities, people with disabilities, seniors
Sentara Bariatric Surgery	Medical	Survey invitation to identify top health concerns and services that need strengthening	Low-income, racial minorities, ethnic minorities, people with disabilities, children, adults, seniors
Sentara Family Medicine	Medical	Survey invitation to identify top health concerns and services that need strengthening	Low-income, racial minorities, ethnic minorities, people with disabilities, children, adults, seniors
Sentara Health Foundation - Hampton Roads	Medical	Survey invitation to identify top health concerns and services that need strengthening	Low-income, racial minorities, ethnic minorities, people with disabilities, children, adults, seniors
Sentara Medical Group	Medical	Survey invitation to identify top health concerns and services that need strengthening	Low-income, racial minorities, ethnic minorities, people with disabilities, children, adults, seniors
Sentara Norfolk General Hospital	Medical	Survey invitation to identify top health concerns and services that need strengthening, regional CHNA collaboration team	Low-income, racial minorities, ethnic minorities, people with disabilities, children, adults, seniors
Sentara Princess Anne Hospital	Medical	Survey invitation to identify top health concerns and services that need strengthening; regional CHNA collaboration team	Low-income, racial minorities, ethnic minorities, people with disabilities, children, adults, seniors
Sentara Princess Anne Hospital Auxiliary Board	Medical Suppot	Survey invitation to identify top health concerns and services that need strengthening	Low-income, racial minorities, ethnic minorities, people with disabilities, adults, children, seniors
Sentara Princess Anne Hospital Patient & Family Council	Medical Support	Survey invitation to identify top health concerns and services that need strengthening; commuunity dialogue participant	Low-income, racial minorities, ethnic minorities, people with disabilities, adults, children, seniors
Seton Youth Shelters	Crisis Support	Survey invitation to identify top health concerns and services that need strengthening	Low-income, racial minorities, ethnic minorities, people with disabilities, children



Organization	Organization Focus	Nature and extent of input	Populations whose interest were represented
Shiloh Baptist Church	Faith-based Organization	Survey invitation to identify top health concerns and services that need strengthening	Low-income, racial minorities, ethnic minorities, people with disabilities, children, adults, seniors
Shoemaker Vision Center	Business	Survey invitation to identify top health concerns and services that need strengthening	Community at large
Sisters Network Inc.	Support Network	Survey invitation to identify top health concerns and services that need strengthening	Low-income, racial minorities, ethnic minorities, people with disabilities, children, adults, seniors
South University	Education	Survey invitation to identify top health concerns and services that need strengthening	Low-income, racial minorities, ethnic minorities, people with disabilities, adults
Southeastern Virginia Health System	Medical	Survey invitation to identify top health concerns and services that need strengthening	Low-income, racial minorities, ethnic minorities, people with disabilities, children, adults, seniors
Spring Branch Community Center	Community	Survey invitation to identify top health concerns and services that need strengthening	Low-income, racial minorities, ethnic minorities, people with disabilities, children, adults, seniors
St Gregory the Great Church	Faith-based Organization	Survey invitation to identify top health concerns and services that need strengthening	Low-income, racial minorities, ethnic minorities, people with disabilities, children, adults, seniors
St John the Apostle Church	Faith-based Organization	Survey invitation to identify top health concerns and services that need strengthening	Low-income, racial minorities, ethnic minorities, people with disabilities, children, adults, seniors
St. Gregory the Great School	Education	Survey invitation to identify top health concerns and services that need strengthening	Low-income, racial minorities, ethnic minorities, people with disabilities, children
St. Nicholas Catholic Church	Faith-based Organization	Survey invitation to identify top health concerns and services that need strengthening	Low-income, racial minorities, ethnic minorities, people with disabilities, children, adults, seniors
State Farm Insurance	Business	Survey invitation to identify top health concerns and services that need strengthening	Community at large



Organization	Organization Focus	Nature and extent of input	Populations whose interest were represented
SunTrust Bank	Financial	Survey invitation to identify top health concerns and services that need strengthening	Community at large
Surgical Services	Medical	Survey invitation to identify top health concerns and services that need strengthening	Low-income, racial minorities, ethnic minorities, people with disabilities, children, adults, seniors
Susan G. Komen, Tidewater	Crisis Support	Survey invitation to identify top health concerns and services that need strengthening	Low-income, racial minorities, ethnic minorities, people with disabilities, children, adults, seniors
Tabernacle Church of Norfolk	Faith-based Organization	Survey invitation to identify top health concerns and services that need strengthening	Low-income, racial minorities, ethnic minorities, people with disabilities, children, adults, seniors
The Glaucoma & Laser Center	Medical	Survey invitation to identify top health concerns and services that need strengthening	Low-income, racial minorities, ethnic minorities, people with disabilities, children, adults, seniors
The Group for Women	Medical	Survey invitation to identify top health concerns and services that need strengthening	Low-income, racial minorities, ethnic minorities, people with disabilities, women
The Up Center	Substance Abuse Prevention	Survey invitation to identify top health concerns and services that need strengthening	Low-income, racial minorities, ethnic minorities, people with disabilities, children, adults, seniors
Tidewater Community College	Education	Survey invitation to identify top health concerns and services that need strengthening	Low-income, racial minorities, ethnic minorities, people with disabilities, adults, seniors
Tidewater Physicians for Women	Medical	Survey invitation to identify top health concerns and services that need strengthening	Low-income, racial minorities, ethnic minorities, people with disabilities, women
Towne Bank-Norfolk	Financial	Survey invitation to identify top health concerns and services that need strengthening	Community at large
Union Mission	Homelessness	Survey invitation to identify top health concerns and services that need strengthening	Low-income, racial minorities, ethnic minorities, people with disabilities, children, adults, seniors



Organization	Organization Focus	Nature and extent of input	Populations whose interest were represented
United Way of South Hampton Roads	Education, Health	Survey invitation to identify top health concerns and services that need strengthening	Low-income, racial minorities, ethnic minorities, people with disabilities, children, adults, seniors
Urban League of Hampton Roads	Education, Health, Housing	Survey invitation to identify top health concerns and services that need strengthening	Low-income, racial minorities, people with disabilities, children, adults, seniors
Urology of Virginia	Medical	Survey invitation to identify top health concerns and services that need strengthening	Low-income, racial minorities, ethnic minorities, people with disabilities, children, adults, seniors
VA Office of the Attorney General/Hampton Roads Opioid Working Group	Substance Abuse Prevention	Survey invitation to identify top health concerns and services that need strengthening	Low-income, racial minorities, ethnic minorities, people with disabilities, children, adults, seniors
VA Oncology Associates	Medical	Survey invitation to identify top health concerns and services that need strengthening	Low-income, racial minorities, ethnic minorities, people with disabilities, children, adults, seniors
Valverde & Rowell PC	Immigration Law	Survey invitation to identify top health concerns and services that need strengthening	Low-income, racial minorities, ethnic minorities, people with disabilities, children, adults, seniors
Vetshouse	Homelessness	Survey invitation to identify top health concerns and services that need strengthening	Low-income, racial minorities, ethnic minorities, people with disabilities, veterans
Virginia Beach Amphitheater	Business	Survey invitation to identify top health concerns and services that need strengthening	Community at large
City of Virginia Beach Community Services Board	Government	Survey invitation to identify top health concerns and services that need strengthening	Low-income, racial minorities, ethnic minorities, people with disabilities, children, adults, seniors
Virginia Beach Health Services Advisory Board	Government	Survey invitation to identify top health concerns and services that need strengthening	Low-income, racial minorities, ethnic minorities, people with disabilities, children, adults, seniors
Virginia Beach Healthy Families	Education	Survey invitation to identify top health concerns and services that need strengthening	Low-income, racial minorities, ethnic minorities, people with disabilities, children, adults, seniors



Organization	Organization Focus	Nature and extent of input	Populations whose interest were represented
City of Virginia Beach Public Schools	Education	Survey invitation to identify top health concerns and services that need strengthening	Low-income, racial minorities, ethnic minorities, people with disabilities, children
Virginia Beach United Methodist Church	Faith-based Organization	Survey invitation to identify top health concerns and services that need strengthening	Low-income, racial minorities, ethnic minorities, people with disabilities, children, adults, seniors
Virginia Cooperative Extension	Education	Survey invitation to identify top health concerns and services that need strengthening	Low-income, racial minorities, ethnic minorities, people with disabilities, adults
Virginia Department of Health - Norfolk	Government	Survey invitation to identify top health concerns and services that need strengthening	Low-income, racial minorities, ethnic minorities, people with disabilities, children, adults, seniors
Virginia Department of Health - Virginia Beach	Government	Survey invitation to identify top health concerns and services that need strengthening	Low-income, racial minorities, ethnic minorities, people with disabilities, children, adults, seniors
Virginia Eye Consultants	Medical	Survey invitation to identify top health concerns and services that need strengthening	Low-income, racial minorities, ethnic minorities, people with disabilities, children, adults, seniors
Virginia Home Medical	Medical Support	Survey invitation to identify top health concerns and services that need strengthening	Low-income, racial minorities, ethnic minorities, people with disabilities, children, adults, seniors
Virginia Modeling, Analysis and Simulation Center	Business	Survey invitation to identify top health concerns and services that need strengthening	Community at large
Virginia Oral Health Coalition	Medical Support	Survey invitation to identify top health concerns and services that need strengthening	Low-income, racial minorities, ethnic minorities, people with disabilities, children, adults, seniors
Virginia Premier Health Plan	Business	Survey invitation to identify top health concerns and services that need strengthening	Community at large
Virginia Supportive Housing	Housing	Survey invitation to identify top health concerns and services that need strengthening	Low-income, racial minorities, ethnic minorities, people with disabilities, children, adults, seniors



Organization	Organization Focus	Nature and extent of input	Populations whose interest were represented
Virginia Wesleyan University	Education	Survey invitation to identify top health concerns and services that need strengthening	Low-income, racial minorities, ethnic minorities, people with disabilities, adults, seniors
Virginian Pilot	Business	Survey invitation to identify top health concerns and services that need strengthening	Community at large
Volvo Medical Associates	Medical	Survey invitation to identify top health concerns and services that need strengthening	Low-income, racial minorities, ethnic minorities, people with disabilities, children, adults, seniors
Wave Church - Norfolk	Faith-based Organization	Survey invitation to identify top health concerns and services that need strengthening	Low-income, racial minorities, ethnic minorities, people with disabilities, children, adults, seniors
Williams Mullen	Law	Survey invitation to identify top health concerns and services that need strengthening	Community at large
WM Jordan	Business	Survey invitation to identify top health concerns and services that need strengthening	Community at large
Woodlawn Memorial	Business	Survey invitation to identify top health concerns and services that need strengthening	Community at large
YMCA	Business	Survey invitation to identify top health concerns and services that need strengthening	Low-income, racial minorities, ethnic minorities, people with disabilities, children, adults, seniors
YWCA	Business	Survey invitation to identify top health concerns and services that need strengthening	Low-income, racial minorities, ethnic minorities, people with disabilities, children, adults, seniors
Z Andrew Counseling Services	Mental Health	Survey invitation to identify top health concerns and services that need strengthening	Low-income, racial minorities, ethnic minorities, people with disabilities, children, adults, seniors

#### **APPENDIX II**

## Bon Secours Hampton Roads CHNA Community Dialogues

Organization	Populations whose interest were represented	Date/Time	Attendance
Mary Immaculate Hospital SeniorHealth Newport News, VA	Seniors, low-income, racial minorities, ethnic minorities, people with disabilities	Tuesday January 8, 2019	87
DePaul Medical Center SeniorHealth Norfolk, VA	Seniors, low-income, racial minorities, ethnic minorities, people with disabilities	Friday January 18, 2019	34
Maryview Medical Center SeniorHealth Portsmouth, VA	Seniors, low-income, racial minorities, ethnic minorities, people with disabilities	Tuesday January 22, 2019	64
Healthy Portsmouth (Key Stakeholders) Portsmouth, VA	Low-income, racial minorities, ethnic minorities, people with disabilities, children, adults, seniors	Thursday February 21, 2019	8
Community Conversations – No Wrong Door Norfolk, VA	Low-income, racial minorities, ethnic minorities, people with disabilities, children, adults, seniors	Monday February 25, 2019	24
Family Focus English as a Second Language Newport News, VA	Low-income, racial minorities, ethnic minorities, people with disabilities, children, adults, seniors	Wednesday February 27, 2019	12
Sentara Princess Anne Patient/Family Advisory Group Virginia Beach, VA	Low-income, racial minorities, ethnic minorities, people with disabilities, children, adults, seniors	Thursday February 28, 2019	20
Federation of Civic Leagues Norfolk, VA	Low-income, racial minorities, ethnic minorities, people with disabilities, children, adults, seniors	Thursday March 14, 2019	11



Organization	Populations whose interest were represented	Date/Time	Attendance
Green Run Civic League Virginia Beach, VA	Low-income, racial minorities, ethnic minorities, people with disabilities, children, adults, seniors	Saturday March 23, 2019	8
Virginia Resource Center Norfolk/Virginia Beach, VA	Low-income, racial minorities, ethnic minorities, people with disabilities, adults, seniors	Wednesday March 27, 2019	11
Peninsula Department of Health (Key Stakeholders) Newport News, VA	Low-income, racial minorities, ethnic minorities, people with disabilities, children, adults, seniors	Monday April 1, 2019	4



## **APPENDIX III**

### Bon Secours DePaul Medical Center CHNA Community Health Survey Verbatim Comments

#### Community Health Concerns for Adults (18 years of age and older)

- Free and accessible long term birth control.
- No more free health insurance nor care for those under age 60.
- Young adults do not realize the danger they are in with careless choices and they fail to protect themselves.
- I am very much concerned with the impact of health disparities experienced in my community and these issues are prevalent in minority communities.
- Aging
- Heart conditions are also a concern.
- Lack of health literacy and lack of adherence to home medications is a huge problem.
- Impact on community and will have a greater impact in the years to come if not addressed now.
- 23508 is severely polluted by the coal piers and ensuing coal dust that floats across Lambert's Point and Larchmont.
- I note heart conditions as that is sort of the nail in the coffin as far as functionality. But this is the result of obesity, diabetes, poverty, poor medical follow-up, smoking, substance abuse. All of these issues seem to occur singly, or more often in a combination, that results in me seeing people who are unhealthy, disabled, and unable to function in society.
- balanced diet, availability of healthy, fresh foods across income levels and geographic areas
- How did Womens health and health care disparities not make this list
- Getting help in homes of individuals who need them they don't qualify for Medicaid. People only with Medicare having troubling getting physicans to see them due to only having Medicare.
- Mental health is a growing populations. Yet there's limited organizations that can screen. Barriers such as appointments, transportations comes into play.
- Lack of understanding of community resources that are already available to patients and are under utilized
- Age 55+ community. Concerned about all areas affecting senior citizens
- Cost of healthcare including prescription medications



- am blessed with good health at this time. But, I am very aware of the cancer (breast) rate in this area; very aware of obesity and heart disease are so connected. I am aware of the substance abuse as well. Additionally, because of the work situation so many find themselves, stress and anxiety are huge which leads to all of the following conditions. Americans in general are in poor health and do not take good care of themselves. Virginia Beach has a very active population and appears to be a very athletic minded population. But, I believe that is very small considering the population size. We could be so much healthier.
- Social isolation, safety

#### Issues that may affect the ability for Adults to Access to Healthcare

- Make too much money for assistance & not enough to afford health insurance
- Lack of health insurance is the main problem
- Lack of choices in some healthcare providers
- Insurance reimbursement is the main problem I see in offering services related to weight loss and disease management. People can't afford to pay out of pocket.
- Childcare is a huge issue for many women as well as good prenatal care.
- Cut all medicaid. Increase Medicare. Medicare is an earned benefit for seniors. Medicaid is welfare for lazy losers.
- Low income, cannot afford doctors
- Lack of qualified MDs & specialists plus ludicrous wait times & charges, incompetent billing/enterprise systems, EHRs with significant erroneous information, etc. Norfolk & VB only offer welfare medicine courtesy of bottom of the barrel (remainder of comment edited by BSHR)
- Poor people do not identify with medical professionals and do not do preventive care and yearly physicals.
- Health insurance is so expensive that individuals (especially with mental health issues) just don't get the help they need.
- Populations impacted by health disparities experience such as a consequence of impaired social determinants of health. These areas touch upon those.
- Those of us that have health insurance with large deductibles or co-pays are less likely to seek care when needed because of the cost.
- For the elderly, they often "don't want to bother anyone" so care is delayed.
- I do not believe there is a stand-alone provider in 23508. for poorer residents, it is difficult to get to a physician.
- Few providers of services are available in evenings or weekends making it difficult for working parents to take time off.



- These are all important. Understanding use of health services is easily a tie for the others I chose., as is child care.....
- there is no support network for families and if there is then where are they.
- knowledge of services available and sometimes language barriers
- I am concerned about the cost of health care in general. I can not retire because
  I can not afford the cost of my current health insurance. Working for the state -the
  only perk is good health insurance coverage. ON the outside the cost is awful. I
  am for all to have good coverage, but I not for the abuse of our system so that
  people can be covered without working for it.

### **Community Health Services for Adults that Need to be Strengthened**

- I have not had to use these services so I am putting down what is important to me.
- More education on lifestyle to get off medications for chronic disease.
- New laws affect women's access to care for prenatal.
- Often, there is little to no follow up from doctors or post-referral
- Access to quality care is non existent.
- Educating poor folks about self care and where they can go for medical care without being shamed.
- Wish there was more of an emphasis put on the prevention of injury and illness and overall wellness.
- Need 24 hour pharmacies.
- Patients with chronic diseases need RN/RT navigators for in-depth education and help with adherence to treatment for diseases like COPD, DM, CHF, asthma.
- Transportation is a major issue for the aging population.
- Women's health
- Health promotion and prevention is inherent in all of these categories.
- Services addressing sexually transmitted infections and teenage pregnancy.
- clients are unaware of services available and not educated on the insurance availability and DSS is swamped. grants for organizational who can assist clients and give resources out there
- This question is misleading. I do not feel 5 services need to be strengthened. I do not know many people nor use any of the services listed. To my knowledge, access, availability and quality of these services are adequate. I checked the boxes that are of interest to me.



#### Community Health Concerns/Issues for Children and Teens (Age 0-17)

- Learning Disabilities and school related issues are a problem
- Working with families on communication between teens and parents.
- Not teaching about sex and reproduction affects teen pregnancy issues.
- I feel that teens and new mothers need to have a program in the maternity ward on how to help your child be ready for school. Some training at anytime to explain that talking to your child about colors as you dress them. Read to them in your arms everyday. They love to hear yur voice and they learn to enjoy books. Use the library for books. Point out flowers, colors and crumbled leaves on a walk. Blow dandelions. Explain what your reading. Readiness and parent participation in education is important.
- There are already more than adequate resources in the community. What is needed are responsible parents! (Remainder of comment edited out by BSHR)
- Vaccination refusal Over medication with ADD/depression/ psych meds Antibiotic stewardship
- Education, sex education, preventing teen pregnancy.
- No access to primary care without a long wait and well check first. I'm an urgent care doc and we see this all the time on boths sides of the hrbt
- Many things affect children and teens with most connected to parenting skills.
- Barriers for organization having to compete vs. complimenting each organizations. leaving the community without other resources out there.
- Health promotion should be for children as well.

### Community Health Services for Children and Teens that Need to be Strengthened

- learning disabilities and appropriate school services- such as IEP:'s, Section 504, and poor job that schools do dealing with behavioral issues. When they do not do a good job, the child, the family and the community as a whole suffers.
- Weight management
- People feel stuck and do not know how to do differently. They fall into generational patterns.
- Violence prevention and gun safety education Palliative care services
- cardiac care.
- violence prevention/gun control obesity management developmental disorder support
- Cannot emphasize more strongly the lack of adequate mental health resources for children, especially those with public insurance or no insurance.
- Services can be strengthened but if parents aren't required to access services, it is of no help. Social Services is difficult to access, as is behavioral/mental health



services. There is sufficient access to dental/oral health BUT parents must take minors for services.

- Prevention effective prevention strategies will work if put in place correctly and with integrity. Abuse and violence prevention is the key in reducing incidents of domestic violence and abuse.
- Home visiting programs
- Community safety services
- Majority of what I see, parents support due to lack of support in home.
- Kinship care/relatives raising children supports need to be dramatically improved. Including educating families and social workers in the direct community (ie caseworkers don't even know basic elements/programs available).
- Improving immunization rates for children in the community.

#### At Risk/Vulnerable Populations who Need Services or Support

- The cost of insurance/the care for those on fixed/lower incomes
- We need to have more education about sex trade.
- Virginia Beach looks like a progressive community and a good place to live, but has many needs below the surface.
- I would add to the "transitioning out of incarceration" to those currently incarcerated. When I see a patient who is going for trial, he states he may or may not be back for follow-up. They almost never received the medications they need while in jail, and often return to clinic after their sentence having received next to no care in the inefficacious jail clinic.
- Add seniors and un or underinsured
- According to data, more people are insured but our organization receives more requests for help now because although they may have coverage, they cannot afford deductibles or monthly copays. Underinsured populations with low incomes or don't understand their benefits call daily for assistance.
- All of the above also have trouble accessing care for their kids so all these fundamentally also impact access for children as a vulnerable population.
- Immigrants or community members who are not fluent in English are a population who need services targeted towards them.
- really hard to choose just five. it's a vicious circle and some are not even being address or one has more resources and funding then the other \*Caregivers (Examples: caring for a spouse with dementia or a child with autism) \*Individuals with Intellectual or Developmental Disabilities \*Low Income Individuals \*Unemployed Individuals \*Victims of Human Trafficking, Sexual Violence or Domestic Violence \*Veterans and Their Families ALL POINTS BACK TO



MENTAL HEALTH. WE GIVE A PRESRENTATION FOR BEATING THE HOLIDAY BLUES, GRIEVING, EDUCATING STAFFS (IN SCHOOLS), FAMILIES HOW TO IDENTIFY SUICIDE IDEATIONS. AGAIN A BARRIER TO GET IN THE SYSTEM.

#### **Community Assets and Services that Need Strengthening**

- There are not enough curb cuts at all in the entire area.
- Virginia Beach needs public transportation.
- Exterminate medicaid. Plus up Medicare. Medicaid is welfare. Medicare is an earned benefit!
- Hours for healthy food need to be for those that work.
- Linkages in Systems of Care
- When a young family pays for child care, it cancels out a large portion of their income. Rent in a safe neighborhood is out of reach for many. Access to Healthy foods won't work if parents/individuals won't use them. Would like to see SNAP work more like WIC where only healthy foods can be purchased (currently, items like candy, soda, chips and other non-nutritional foods can be obtained with SNAP).
- Community Task Forces that decide on prevention strategies for their communities...
- Safe places to play and walkable/bikeable communities also rank high up there.
- Public Safety is an asset, if we have the community proactive in helping.
   Education- after school program and have a alternative for detentions and suspensions
- health safety net

#### **Other Comments**

- Require all public spaces to have baby changing tables in Men's restrooms or have family bathrooms
- Eradicate/exterminate all welfare programs- and ban all illegal aliens from accessing tax payer funded health insurance & health care resources!
- This area could benefit from a wide-scale health literacy program.
- there is a need for more community clinics with health coaching. I know a family on Medicaid but cannot use a urgent care, they don't take Medicaid, so has to use the Emergency Room all the time. Evening hour clinics, Home visit services.



### **APPENDIX IV**

## Community & Key Stakeholder Surveys

The following pages include the Community and Key Stakeholder Surveys.

Welcome to the Community Health Needs Assessment Survey

Thank you in advance for responding to this brief survey as part of the Community Health Needs Assessment being conducted jointly by Bon Secours Hampton Roads, Children's Hospital of The King's Daughters, Riverside Health System, Sentara Healthcare and the Virginia Department of Health.

Your role in the community gives you a unique perspective on the health of our community and the services available. We appreciate you taking a few minutes to answer (only 11 questions), sharing your valuable insight with us.

The results of the survey will help us identify community health priorities, as well as highlight possible opportunities to effect change.

1. Please tell us which Virginia cities and / or counties you view as the community you serve. (Check all that apply even if your perspective only includes one part of a city or county.)

Ac	comack County	Newport News (City of)
Ch	arles City County	Norfolk (City of)
Ch	esapeake (City of)	Northampton County
Es	sex County	Northumberland County
Fra	anklin (City of)	Poquoson (City of)
Glo	bucester County	Portsmouth (City of)
Ha	mpton (City of)	Richmond County
Isle	e of Wight County	Southampton County
Jar	mes City County	Suffolk (City of)
Kir	ng and Queen County	Surry County
Kir	ng William County	Sussex County
La	ncaster County	Virginia Beach (City of)
Ма	thews County	Westmoreland County
Mic	ddlesex County	Williamsburg (City of)
Ne	w Kent County	York County

Jnderstanding Your Perspective - Your Role in The Community         2. Please select from the list below the type of employer or organization you most identify with as you complete this survey.         (Please choose one)         Business Representative       Healthcare - Public Health / Health Department / Free Clinic         Community Nonprofit Organization (Food Bank, United Way, etc.)       Healthcare - Health Insurance         Education (Pre K - High School, including School Administrators and School Nurses)       Healthcare - Provider (Physician, Nurse or other Healthcare Professional)         Administrators and School Nurses)       Healthcare - Hospital Affiliation (Board Member, Auxiliary Volunteer, etc.)         Faith-based Organization       Law Enforcement / Fire Department / Emergency Medical Services (EMS)         Financial Institution       Local Government or Civic Organization         Foundation       Other (Please specify below)         Healthcare - Behavioral and Mental Health       Other (Please specify below)						
complete this survey.         (Please choose one)         Business Representative       Healthcare - Public Health / Health Department / Free Clinic         Community Nonprofit Organization (Food Bank, United Way, etc.)       Healthcare - Health Insurance         Education (Pre K - High School, including School Administrators and School Nurses)       Healthcare - Provider (Physician, Nurse or other Healthcare Professional)         Education (After High School)       Healthcare - Hospital Affiliation (Board Member, Auxiliary Volunteer, etc.)         Faith-based Organization       Law Enforcement / Fire Department / Emergency Medical Services (EMS)         Financial Institution       Local Government or Civic Organization         Foundation       Other (Please specify below)	nderstanding Your Perspective - Your Role in The Community					
Business Representative       Healthcare - Public Health / Health Department / Free Clinic         Community Nonprofit Organization (Food Bank, United Way, etc.)       Healthcare - Health Insurance         Education (Pre K - High School, including School Administrators and School Nurses)       Healthcare - Provider (Physician, Nurse or other Healthcare Professional)         Education (After High School)       Healthcare - Hospital Affiliation (Board Member, Auxiliary Volunteer, etc.)         Faith-based Organization       Law Enforcement / Fire Department / Emergency Medical Services (EMS)         Financial Institution       Local Government or Civic Organization         Foundation       Other (Please specify below)						
<ul> <li>Community Nonprofit Organization (Food Bank, United Way, etc.)</li> <li>Education (Pre K - High School, including School Administrators and School Nurses)</li> <li>Education (After High School)</li> <li>Healthcare - Hospital Affiliation (Board Member, Auxiliary Volunteer, etc.)</li> <li>Faith-based Organization</li> <li>Law Enforcement / Fire Department / Emergency Medical Services (EMS)</li> <li>Financial Institution</li> <li>Local Government or Civic Organization</li> <li>Other (Please specify below)</li> <li>Healthcare - Behavioral and Mental Health</li> </ul>	(Please choose one)					
etc.)       Healthcare - Provider (Physician, Nurse or other Healthcare Professional)         Administrators and School Nurses)       Healthcare - Hospital Affiliation (Board Member, Auxiliary Volunteer, etc.)         Faith-based Organization       Law Enforcement / Fire Department / Emergency Medical Services (EMS)         Financial Institution       Local Government or Civic Organization         Foundation       Other (Please specify below)	Business Representative	Healthcare- Public Health / Health Department / Free Clinic				
<ul> <li>Education (Pre K - High School, including School Administrators and School Nurses)</li> <li>Education (After High School)</li> <li>Faith-based Organization</li> <li>Financial Institution</li> <li>Foundation</li> <li>Healthcare - Behavioral and Mental Health</li> <li>Professional)</li> <li>Professional)</li> <li>Healthcare - Hospital Affiliation (Board Member, Auxiliary Volunteer, etc.)</li> <li>Law Enforcement / Fire Department / Emergency Medical Services (EMS)</li> <li>Other (Please specify below)</li> </ul>		Healthcare - Health Insurance				
Education (After High School)   Faith-based Organization   Faith-based Organization   Financial Institution   Foundation   Healthcare - Behavioral and Mental Health						
Financial Institution       Services (EMS)         Foundation       Local Government or Civic Organization         Healthcare - Behavioral and Mental Health       Other (Please specify below)	, 					
Foundation       Local Government or Civic Organization         Healthcare - Behavioral and Mental Health       Other (Please specify below)	Faith-based Organization					
Foundation       Other (Please specify below)         Healthcare - Behavioral and Mental Health	Financial Institution	Local Covernment or Civic Organization				
Other (Please specify)	Healthcare - Behavioral and Mental Health					
	Other (Please specify)					

3. If you are answering this on behalf of a community organization, please tell us which one, as well as your name and position.

We are asking for your contact information only to assure completeness of your survey response. Your name and email will not be used in any publication or public presentation of the survey results without your permission.

Organization

My Role / Name

My Email

Community Health Concerns and Health Services Gaps Adult Health Concerns (ages 18+) We want to better understand the key health issues that you feel affect the community in which you serve or work. The next two questions are about health concerns and health services gaps for

serve or work. The next two questions are about health concerns and health services gaps for adults in the community. We will also ask you similar questions about children and teens in your community in a later section.

4. Below is an alphabetical list of community health issues that affect ADULTS (ages 18+). Based on your experience, please check the FIVE most important health concerns for ADULTS in your community.

Accidents / Injuries (Unintentional)	Hunger
Alcohol/ Substance Use (Prescription or Illegal Drugs including Opioids)	Infectious Diseases (Hepatitis, TB, MRSA, etc.)
Alzheimer's Disease / Dementia	Intellectual / Developmental Disabilities / Autism
Behavioral / Mental Health (Suicide, ADHD, Anxiety, Depression, etc.)	Neurological Conditions (Stroke, Seizures, Multiple Sclerosis, Traumatic Brain Injury, etc.)
Bullying (Cyber, Workplace, etc)	Overweight / Obesity
Cancer	Physical Disabilities
Chronic Pain	Prenatal and Pregnancy Care
Dental / Oral Care	Respiratory Diseases (Asthma, COPD, Emphysema)
Diabetes	Sexually Transmitted Infections (HPV, HIV/AIDS, Chlamydia, Gonorrhea, Herpes, etc.)
Drowning / Water Safety	Smoking / Tobacco Use (Cigarettes, Chewing Tobacco,
Environmental Health (Water Quality, Pollution, Mosquito Control, etc.)	Vaping or E-Cigarettes) Violence – Sexual and / or Domestic
Heart Conditions (Heart Disease, Congestive Heart Failure / CHF, Heart Attacks / AMI, High Blood Pressure / Hypertension)	Violence in the Community (Gun injuries, Gangs, Human Trafficking, etc.)

Other Health Problems: Please share other health concerns if they are not listed above. Also, please use this space to provide any additional information on your above selections.

Community Health Concerns and Health Services Gaps: Adults (ages 18+)					
5. Below is an alphabetical list of health services often available in communities. Based on your experience, please check the FIVE services that you feel need to be strengthened in order to improve access, availability and quality of health and healthcare for ADULTS (ages 18+) in your community.					
Aging Services	Health Promotion and Prevention Services				
Alcohol / Substance Abuse Services	Home Health Services				
Behavioral / Mental Health Services	Hospice and Palliative Care Services				
Bereavement Support Services	Hospital Services (Inpatient, outpatient, emergency care)				
Cancer Services	Long Term Services / Nursing Homes				
Care Coordination and Transitions of Care	Pharmacy Services				
Chronic Disease Services (Diabetes, High Blood Pressure/	Physical Rehabilitation Services				
Hypertension) Chronic Pain Management Services	Primary Care				
Dental / Oral Health Services	Public Health Services				
Domestic Violence / Sexual Assault Services	Self-Management Services (Nutrition, Exercise, etc.)				
	Social Services				
Family Planning and Maternal Health Services	Telehealth / Telemedicine				
Health Insurance Coverage					

Other Community Health Services: Please share other needed community health services if they are not listed above. Also, please use this space to provide any additional information on your above selections.

Community Health Concerns and Health Services Gaps				
hildren's and Teens' Health Concerns (ages 0-17)				
e want to better understand the key health issues erve or work. The next two questions are about he r CHILDREN AND TEENS in the community.				
6. Below is an alphabetical list of community health issues that affect CHILDREN AND TEENS (ages 0 - 17). Based on your experience, please check the FIVE most important health concerns for CHILDREN AND TEENS in your community.				
Accidents / Injuries (Unintentional)	Hunger			
Alcohol/ Substance Use (Prescription or Illegal Drugs including Opioids)	Infectious Diseases (Hepatitis, TB, MRSA, etc.)			
Behavioral / Mental Health (Suicide, ADD, Anxiety, Depression)	<ul> <li>Intellectual / Developmental Disabilities / Autism</li> <li>Neurological Conditions (Epilepsy, Seizures, Tourette Syndrome-TICS, Sleep Disorders)</li> </ul>			
Bullying (Cyber, Workplace, etc)	Overweight / Obesity			
Chronic Pain	Physical Disabilities Respiratory Diseases (Asthma and Cystic Fibrosis)			
Dental / Oral Care	Sexually Transmitted Infections (HPV, HIV/AIDS, Chlamydi			
Diabetes	Gonorrhea, Herpes, etc.)			
Drowning / Water Safety	Smoking / Tobacco Use (Cigarettes, Chewing Tobacco, Vaping or E-Cigarettes)			
Eating Disorders	Teen Pregnancy			
Environmental Health (Water Quality, Pollution, Mosquito Control, etc.)	<ul> <li>Violence In the Home – Child Abuse (Sexual, Physical, Emotional or Neglect) or Exposure to Domestic Violence</li> </ul>			
Heart Conditions (Congenital Heart Defects, Fainting and Rhythm Abnormalities)	Violence in the Community (Gun injuries, Gangs, Human Trafficking, etc.)			
Other Health Problems: Please share other health concerns if they are not listed above. Also, please use this space to provide any additional information on your above selections.				

Community Health Services and Gaps: Children and Teens (ages 0-17)				
7. Below is an alphabetical list of health services often available in communities. Based on your experience, please check the FIVE services that you feel NEED TO BE STRENGTHENED in order to improve access, availability and quality of health and healthcare for CHILDREN AND TEENS (ages 0-17) in your community.				
Health Insurance Coverage				
Home Health Services				
Parent Education and Prevention Programming				
Pharmacy Services				
Physical Rehabilitation Services				
Primary Care				
/ Public Health Services				
Self-Management Services (Nutrition, Exercise, etc.)				
Social Services				
Telehealth / Telemedicine ost				

use this space to provide any additional information on your above selections.

Access to Healthcare			
-	s that may affect the ability for individuals to access care. Based on E most important issues in accessing healthcare in your community.		
	No / Limited Home Support Network		
Costs	No / Limited Phone Access		
Discrimination	Time Off From Work		
Health Insurance	Transportation		
Lack of Medical Providers	Understanding the Use of Health Services		
Location of Health Services			

# Identifying Vulnerable Populations

9. Every community has populations which may need additional services or support to be healthy. Please check what you feel are the FIVE VULNERABLE POPULATIONS needing additional services or support in the community.

	Caregivers (Examples: caring for a spouse with dementia or child with autism)	a	Individuals Transitioning out of Incarceration
	Children (age 0-17 years)		Individuals Needing Hospice / End of Life Support
	Immigrants or community members who are not fluent in		Low Income Individuals
English	English		Migrant Workers
	Individuals / Families / Children experiencing Homelessness		Seniors / Elderly
	Individuals in the LBGTQ+ community		Unemployed Individuals
	Individuals Struggling with Literacy		Uninsured / Underinsured Individuals
	Individuals with Intellectual or Developmental Disabilities		Veterans and Their Families
	Individuals with Physical Disabilities		Victims of Human Trafficking, Sexual Violence or Domestic Violence
	Individuals Struggling with Substance Use or Abuse		VIOLENCE

Other Vulnerable Populations: share other vulnerable populations if they are not listed above. Also, please use this space to provide any additional information on your above selections.

10. There are many things that impact health outside of the direct provision of healthcare. Below are a list of such assets in the community. Please check what you feel are the FIVE COMMUNITY ASSETS that need strengthening in the community.

Affordable Child Care		Neighborhood Safety
Affordable Housing		Public Safety Services (Police, Fire, EMT)
Early Childhood Education		Public Spaces with Increased Accessibility for those with Disabilities
Education – Kindergarten through High School		
Education – Post High School		Safe Play and Recreation Spaces (Playgrounds, Parks, Sports Fields)
Employment Opportunity/Workforce Development		Safety Net Food System (Food Bank, WIC, SNAP, Meals on Wheels, etc)
Environment – Air & Water Quality		
Green Spaces		Senior Services
Healthy Food Access (Fresh Fruits & Vegetables, Community	/ /	Social and Community Networks
Gardens, Farmers Markets, etc.)		Social Services
Homelessness		Transportation
		Walk-able and Bike-able Communities (Sidewalks, Bike/Walking Trails)

Other Community Assets: share other community assets if they are not listed above. Also, please use this space to provide any additional information on your above selections.

11. Thank you so much for your participation in the community health survey.

Optional: Please leave any comments or closing ideas below.

Thank you in advance for responding to this brief survey as part of the Community Health Needs Assessments being conducted jointly by Bon Secours Hampton Roads, Children's Hospital of The King's Daughters, Riverside Health System, Sentara Healthcare and the Virginia Department of Health.

The results of the survey will help us identify community health priorities, as well as highlight possible opportunities to effect change.

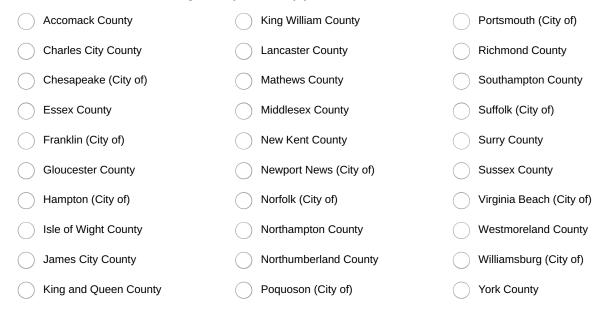
Your Home Community		
* 1. Do you live in Virginia or North Carolina?		
North Carolina		
Virginia		

# North Carolina Communities

- \* 2. Please tell us in which North Carolina County you live.
  - Bertie County
  - Camden County
  - Chowan County
  - Currituck County
  - Dare County
  - Gates County
  - Hertford County
  - Pasquotank County
  - Perquimans County
- \* 3. Please share your ZIP code.

## Virginia Communities

\* 4. Please tell us in which Virginia city or county you live.



\* 5. Please share your ZIP code.

Community Health Concerns and Health Services

#### ADULTS

We want to better understand the key health issues that you feel affect your community. The following questions are about health concerns and health services for adults. We will also ask you similar questions about children and teens in your community in a separate section.

6. Community Health Concerns for Adults (18 years of age and older)

Below is an alphabetical list of community health issues that affect ADULTS (18+). Based on your experience, please check the FIVE (5) MOST IMPORTANT HEALTH CONCERNS FOR ADULTS in your community.

Accidents / Injuries (Unintentional)	Hunger
Alcohol/ Substance Use (Prescription or Illegal Drugs including Opioids)	Infectious Diseases (Hepatitis, TB, MRSA, etc.)
Alzheimer's Disease / Dementia	Intellectual or Developmental Disabilities / Autism
Behavioral / Mental Health (Including Suicide, ADD, Anxiety, Depression, etc.)	Neurological Conditions (Stroke, Seizures, Multiple Sclerosis, Traumatic Brain Injury, etc.)
Bullying (Cyber, Workplace, etc)	Overweight/Obesity
Cancer	Physical Disabilities
Chronic Pain	Prenatal and Pregnancy Care
Dental / Oral Care	Respiratory Diseases (Asthma, COPD, Emphysema)
	Sexually Transmitted Infections (HPV, HIV/AIDS, Chlamydia,
Diabetes	Gonorrhea, Herpes, etc.)
Drowning / Water Safety	Smoking / Tobacco Use (Cigarettes, Chewing Tobacco,
Environmental Health (Water Quality, Pollution, Mosquito	Vaping or E-Cigarettes)
Control, etc.)	Violence – Sexual and / or Domestic
Heart Conditions (Heart Disease, Congestive Heart Failure, Heart Attacks, High Blood Pressure)	Violence in the Community (Gun Injuries, Gangs, Human Trafficking, etc.)

Comments: Please use this space to provide any additional information on why you selected these concerns or share other health concerns that are not listed.

7. Access to Healthcare (Adults)

Below is an alphabetical list of issues that may affect the ability for ADULTS (18+) to access care. Based on your experience, please check the FIVE (5) MOST IMPORTANT ISSUES IN ACCESSING HEALTHCARE FOR ADULTS in your community.

Childcare	No / Limited Home Support Network
Costs	No / Limited Phone Access
Health Insurance	Time Off From Work
Lack of Medical Providers	Transportation
Location of Health Services	Understanding the Use of Health Services

Comments: Please use this space to provide any additional information on why you selected these concerns or share any concerns that are not listed.

8. Below are questions that address the quality of care received. Please choose if you agree or disagree with the following statements.

When seeking health services, I feel that \_\_\_\_\_ plays a role in the treatment adults receive.

	Strongly Disagree	Disagree	Neutral	Agree	Strongly Agree
Race/Ethnicity	$\bigcirc$	$\bigcirc$	$\bigcirc$	$\bigcirc$	$\bigcirc$
Language	$\bigcirc$	$\bigcirc$	$\bigcirc$	$\bigcirc$	$\bigcirc$
Gender	$\bigcirc$	$\bigcirc$	$\bigcirc$	$\bigcirc$	$\bigcirc$
Sexual Orientation	$\bigcirc$	$\bigcirc$	$\bigcirc$	$\bigcirc$	$\bigcirc$
Age	$\bigcirc$	$\bigcirc$	$\bigcirc$	$\bigcirc$	$\bigcirc$
Disabilities	$\bigcirc$	$\bigcirc$	$\bigcirc$	$\bigcirc$	$\bigcirc$
Religion	$\bigcirc$	$\bigcirc$	$\bigcirc$	$\bigcirc$	$\bigcirc$
Education	$\bigcirc$	$\bigcirc$	$\bigcirc$	$\bigcirc$	$\bigcirc$
Immigration Status	$\bigcirc$	$\bigcirc$	$\bigcirc$	$\bigcirc$	$\bigcirc$

Comments: Please use this space to provide any additional information on why you agreed or disagreed with the above statements.

9. Community Health Services for Adults			
Below is an alphabetical list of health services. Based on your experience, please check the FIVE (5)			
MOST IMPORTANT SERVICES you feel NEED TO BE STRENGTHENED in order to improve health			
services for ADULTS (18+) in your community.			
Access to Care (Availability, Language, Costs, Lack of Providers, etc.)	Health Insurance Coverage		
Aging Services	Health Promotion and Prevention Services		
	Home Health Services		
Alcohol / Substance Use Disorders	Hospice and Palliative Care Services		
Behavioral / Mental Health Services	Hospital Services (Inpatient, Outpatient, Emergency Care)		
Bereavement Support Services	Long Term Services / Nursing Homes		
Cancer Services			
Care Coordination and Transitions of Care	Pharmacy Services		
Chronic Disease Services (Diabetes, High Blood Pressure)	Physical Rehabilitation Services		
	Primary Care		
Chronic Pain Management Services	Public Health Services		
Dental / Oral Health Services	Social Services		
Domestic Violence / Sexual Assault Services			
Family Planning and Maternal Health Services	Telehealth / Telemedicine		
Comments: Please use this space to provide any additional information on why you selected these concerns or share any concerns not listed.			

### COMMUNITY HEALTH CONCERNS AND HEALTH SERVICES

### **CHILDREN and TEENS**

We want to better understand the key health issues that you feel affect your community. The following questions are about health concerns and health services for children and teens.

10. Community Health Concerns for Children and Teens (Age 0-17 years)

Below is an alphabetical list of community health issues that affect CHILDREN (0-17). Based on your experience, please check the FIVE (5) MOST IMPORTANT HEALTH CONCERNS FOR CHILDREN in your community.

Accidents / Injuries (Unintentional)	Hunger
Alcohol/ Substance Use (Prescription or Illegal Drugs including Opioids)	Infectious Diseases (Hepatitis, TB, MRSA, etc.)
Behavioral / Mental Health (Including Suicide, ADD, Anxiety,	Intellectual or Developmental Disabilities / Autism
Depression, etc.) Bullying (Cyber, School, etc.)	Neurological Conditions (Epilepsy, Tourette Syndrome, Sleep Disorders, Seizures etc.)
Cancer	Overweight/Obesity
Chronic Pain	Physical Disabilities
Dental / Oral Care	Respiratory Diseases (Asthma, Emphysema, Cystic Fibrosis)
Diabetes	Sexually Transmitted Infections (HPV, Herpes, HIV/AIDS, Chlamydia, Gonorrhea, etc.)
Drowning / Water Safety	Smoking / Tobacco Use (Cigarettes, Chewing Tobacco, Vaping or E-Cigarettes)
Eating Disorders	Teen Pregnancy
Environmental Health (Water Quality, Pollution, Mosquito Control, etc.)	Violence In the Home – Child Abuse (Sexual, Physical,
Heart Conditions (Congenital Heart Disease, Fainting, and Rhythm Abnormalities)	Emotional or Neglect) or Exposure to Domestic Violence Violence in the Community (Gun Injuries, Gangs, Human
	Trafficking, etc.)

Comments: Please use this space to provide any additional information on why you selected these concerns or share any concerns not listed.

11. Access to Healthcare (Children and Teens)	
Below is an alphabetical list of issues that may affect	t the ability for CHILDREN AND TEENS (0 -17) to
access care. Based on your experience, please chee	ck the FIVE (5) MOST IMPORTANT ISSUES IN
ACCESSING HEALTHCARE FOR CHILDREN AND	TEENS in your community.
Childcare	No / Limited Home Support Network
Costs	No / Limited Phone Access
Health Insurance	Time Off From Work
Lack of Medical Providers	Transportation
Location of Health Services	Understanding the Use of Health Services
Comments: Please use this space to provide any additional concerns not listed.	l information on why you selected these concerns or share any

12. Below are questions that address the quality of care children/teens receive. Please choose if you agree or disagree with the following statements.

	Strongly Disagree	Disagree	Neutral	Agree	Strongly Agree
Race/Ethnicity	$\bigcirc$	$\bigcirc$	$\bigcirc$	$\bigcirc$	$\bigcirc$
Language	$\bigcirc$	$\bigcirc$	$\bigcirc$	$\bigcirc$	$\bigcirc$
Gender	$\bigcirc$	$\bigcirc$	$\bigcirc$	$\bigcirc$	$\bigcirc$
Sexual Orientation	$\bigcirc$	$\bigcirc$	$\bigcirc$	$\bigcirc$	$\bigcirc$
Age	$\bigcirc$	$\bigcirc$	$\bigcirc$	$\bigcirc$	$\bigcirc$
Disabilities	$\bigcirc$	$\bigcirc$	$\bigcirc$	$\bigcirc$	$\bigcirc$
Religion	$\bigcirc$	$\bigcirc$	$\bigcirc$	$\bigcirc$	$\bigcirc$
Education	$\bigcirc$	$\bigcirc$	$\bigcirc$	$\bigcirc$	$\bigcirc$
Immigration Status	$\bigcirc$	$\bigcirc$	$\bigcirc$	$\bigcirc$	$\bigcirc$

Comments: Please use this space to provide any additional information on why you agreed or disagreed with the above statements.

13. Community Health Services for Children and Teens				
Below is an alphabetical list of health services. Based on your experience, please check the FIVE (5)				
MOST IMPORTANT SERVICES that you feel NEED TO B	E STRENGTHENED in order to improve health			
services for CHILDREN and TEENS (0-17) in your commu	inity.			
Alcohol / Substance Use Disorders	Health Insurance Coverage			
Behavioral / Mental Health Services	Home Health Services			
	Parent Education and Prevention Programming (Child Development, Positive Discipline, Newborn Care,			
	Parent/Child Relationships, etc.)			
Care Coordination and Transitions of Care	Pharmacy Services			
Child Abuse Treatment Services	Physical Rehabilitation Services			
Chronic Disease Services (Diabetes, High Blood Pressure)	Primary Care			
Chronic Pain Management Services	Public Health Services			
Dental / Oral Health Services	Social Services			
Foster Care (Supporting Children in the System and Their Host Families)	Telehealth / Telemedicine			

Other Community Health Services: Please use this space to provide any additional information on your above selections.

### OTHER COMMUNITY STRENGTHS AND WEAKNESSES

#### 14. At Risk Populations

Every community has populations which may need additional services or support to be healthy. Please check what you feel are the FIVE (5) MOST AT-RISK POPULATIONS WHO NEED SERVICES OR SUPPORT in your community.

	Caregivers (Examples: caring for a spouse with dementia or child with autism)	a	Individuals Transitioning out of Incarceration
$\square$	Children and Teens (age 0-17 years)		Individuals Needing Hospice / End of Life Support
	Immigrants or Community Members who are not Fluent in		Low Income Individuals
	English		Migrant Workers
	Individuals / Families / Children Experiencing Homelessness		Seniors / Elderly
	Individuals in the LBGTQ+ Community		Unemployed Individuals
	Individuals Struggling with Literacy		Uninsured / Underinsured Individuals
	Individuals with Intellectual or Developmental Disabilities		Veterans
	Individuals with Physical Disabilities		Victims of Human Trafficking, Sexual Violence or Domestic
	Individuals Struggling with Substance Abuse		Violence
Corr	ments: Please use this space to provide any additional inform	nation	on why you selected these concerns or share any concerns

Comments: Please use not listed.

15. Community Assets and Services

Every community has assets and services that greatly influence the health and well-being of its residents. Please check what you feel are the FIVE (5) MOST IMPORTANT COMMUNITY ASSETS THAT NEED STRENGTHENING in your community.

Affordable Child Care		Public Spaces with Increased Accessibility for Those with Disabilities
Education – Early Childhood (Pre-K)		Safe, Affordable Housing
Education – Kindergarten through High School		Safe Play and Recreation Spaces (Playgrounds, Parks,
Education – Post High School		Sports Fields)
Education – Special Education Services		Safe Sidewalks, Trails and Bike Access
Employment Opportunity / Workforce Development		Safety Net Food System (Food Bank, WIC, SNAP, Meals on Wheels, etc.)
Environment – Air & Water Quality Healthy Food Access (Fresh Fruits & Vegetables, Community		Senior Services (Centers, Socialization, Education, etc.)
Gardens, Farmers Markets, etc.)		Social and Community Networks
Public Safety Services (Police, Fire, EMT)		Social Services (Assistance with Medicaid, Medication, Home Safety, Other Resources, etc.)
		Transportation
mments: Please use this space to provide any additional inform listed.	ation	on why you selected these concerns or share any concerns

#### 16. Additional Ideas or Suggestions

Please use this space to share any additional ideas or suggestions for improving community health. (OPTIONAL)

Your	Point of View				
Pleas	e tell us a little abo	ut yourself (OPTIC	DNAL)		
17	. Please select the o	ption that best desc	ribes your own persona	al health.	
	Very Poor	Poor	Neutral	Good	Very Good
	$\bigcirc$	$\bigcirc$	$\bigcirc$	$\bigcirc$	$\bigcirc$
18	. Please select the o	ption that best desc	ribes the health of your	community.	
	Very Poor	Poor	Neutral	Good	Very Good
	$\bigcirc$	$\bigcirc$	$\bigcirc$	$\bigcirc$	$\bigcirc$
19	. Gender				
$\bigcirc$	Male				
C	Female				
C	Transgender				
$\bigcirc$	Prefer Not to Answer				
20	. Race				
$\bigcirc$	White				
C	Black				
$\bigcirc$	American Indian / Alasl	ka Native			
C	Asian / Native Hawaiia	n / Other Pacific Islande	r		
$\bigcirc$	Some Other Race				
$\bigcirc$	Two or More Races				
$\bigcirc$					
21	. Ethnicity				
$\bigcirc$	Hispanic				
$\bigcirc$	Not Hispanic or Latino				

22. Age (years): 0-17 18-24 25-54 55+ 23. Marital Status Married Separated Divorced Widowed Never Married / Single 24. Highest Level of Education Grade K-8 Grade 9-11 High School Graduate Some College / No Degree Associates Degree Bachelor's Degree Graduate Degree No Schooling Completed 25. Insurance Private Insurance (Individual, Exchange Plan, Employer Sponsored) Medicare Medicaid Military (Tricare / VA Benefits) Indian Health Services Uninsured Self-pay (Not Co-Pay)

If enrolled in more than one insurance type, please list them below:

Yes	
27. Are you a veterar	n of the U.S. Armed Forces?
Yes	
No	
28. Are you a depend	dent of someone who serves in the U.S. Armed Forces?
Yes	
No	
29. Housing	
Own	
Rent	
Homeless	
Other	
80. Live With:	
Jumber of Adults in Home	
lumber of Children	
31. Live With: Age Ra	ange of Children
0-2	
3-5	
6-11	
12-14	
15-18	
19-21	
22-25	
	n within these age ranges living in my home.

